Ja , A S ,


HIGHLIGHTS



Table of Contents

Janus Henderson VIT Flexible Bond Portfolio

Janus Henderson VIT Flexible Bond Portfolio (unaudited)




PERFORMANCE OVERVIEW

```
D 🚱
                       31, 2022,
Ja , H , VITF B P
I. aSa.a S S Sa.
a -13.90%, . S , s a
                        -13.66%
                       -13.01%
 Р , 8 а, В
                       U.S. A a
ВΙ.
```

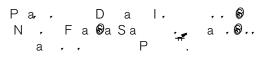
INVESTMENT ENVIRONMENT

```
a a
a⊗ a .
                             NVW (')- 9 T 8-0.003.5 ()020.5 3 (20020.)-10.9.2 (a-8.2 (-8.2 (.8 (
   R., a', a Ua.C
```

Janus Henderson VIT Flexible Bond Portfolio (unaudited)



DERIVATIVES USAGE



OUTLOOK

Janus Henderson VIT Flexible Bond Portfolio (unaudited) Portfolio At A Glance December 31, 2022



Janus Henderson VIT Flexible Bond Portfolio (unaudited) Performance

S N . S I . . a O I a a 🚱 🕠 8 .. aa a aa . aa a aaa 🚱 . . R 🚁 S U, I a A Y P *T P '. **⑤** a S 13,1993 A.a . . S. Fa Sa H . a Sa . a .

Janus Henderson VIT Flexible Bond Portfolio (unaudited) **Expense Examples**

Janus Henderson VIT Flexible Bond Portfolio Schedule of Investments December 31, 2022

	Shares or Principal Amounts	Value
A., -Ba® /C		
208 Pa A M a T , 2017-280P,		
ICE LIBOR USD 1 M + 0.8800%, 5.1170%, 9/15/34 (144A) [‡]	\$629,029	\$613,650
ACC A T . 2021-A A, 1.0800%, 4/15/27 (144A)	156,556	154,748
ACC A T . 2022-A A, 4.5800%, 7/15/26 (144A)	425,160	417,243
ACM A T . 2022-1A A, 3.2300%, 4/20/29 (144A)	174,250	173,395

Schedule of Investments December 31, 2022

	Shares or Principal Amounts	Value
ABa® /C		
C a F L 2019-11A A1R,		
ICE LIBOR USD 3 M + 1.0500%, 5.7863%, 5/29/32 (144A) [‡]	\$777,000	\$761,954
CF H a L. LLC 2021-1A A1, 1.5300%, 3/15/61 (144A)		

Schedule of Investments December 31, 2022

Shares or Principal Amounts

Value

Schedule of Investments December 31, 2022

Shares or Principal Amounts

Value

A. -Ba**⊗** /C Sa M a -BaS S S , (S) Janus Henderson VIT Flexible Bond Portfolio Schedule of Investments

Janus Henderson VIT Flexible Bond Portfolio Schedule of Investments December 31, 2022

	Shares or Principal Amounts	Value
C a B , (8)		
Fa & Ca , (&)		
A . Ca a C , 3.2000%, 11/15/31	\$1,264,000	\$927,586
OWLR & C I & C , 4.7000%, 2/8/27	140,000	126,239
OWLR 8 C I 8 C ,7.7500%,9/16/27 (144A)	840,000	837,282
Q 👂 La, LLC, 3.6250%, 3/1/29 (144A)	852,000	675,157
Q 👂 L a · LLC, 3.8750%, 3/1/31 (144A)	783,000	597,645
R⊗ M a LLC/R⊗ M a C-1 IQ		
4.0000%, 10/15/33 (144A)	731,000	545,955
		5,930,775
I. a 👂 1.5%		
A G a F , 2.7170%, 1/7/29 (144A)	1,299,000	1,072,651
A G a F , 2.6460%, 10/4/31 (144A)	2,486,000	1,899,191
B & B 🚱 4.2000%, 3/17/32	404,000	350,253
C C , 4.2500%, 12/15/27	3,107,000	2,913,941

Janus Henderson VIT Flexible Bond Portfolio Schedule of Investments

Schedule of Investments December 31, 2022 S❸

1 . .

Janus Henderson VIT Flexible Bond Portfolio Schedule of Investments December 31, 2022

Shares or Principal Amounts

Schedule of Investments December 31, 2022

	Shares or Principal Amounts	Value
M a -Ba⊗ S ⊗ . (⊗) G Ma (⊗) 4.5000%, TBA, 30 Y a Ma	\$4,303,442	\$4,170,212 16,706,076
G Ma I P : 4.0000%, 1/15/45	1,042,435	10,100,010

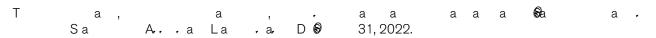
Schedule of Investments December 31, 2022

1 1 - - 1 (. . . .) (. . . .)

% 0	f
Investmen	t

Country	Value	Securities
U Sa.	\$603,127,737	98.0 %
A, aa	2,642,576	0.4
Ca a a	2,554,875	0.4
S a	1,578,803	0.3
l a	1,283,551	0.2
Fa 🛭	1,234,189	0.2
G ,	1,203,584	0.2
Ja a	843,508	0.2
Ta a	842,111	0.1
Та	\$615.310.934	100.0 %

Schedule of Investments December 31, 2022



Fair Value of Derivative Instruments (not accounted for as hedging instruments) as of December 31, 2022

											terest Rate Contracts
Asset Der										\$	_
Liability D										\$	307,319
*T a Sa a © a	a , 🚱 A. , a La (🚱a).	. 8 ., 8	a aa a <u>N</u> aa a, aa	a , `	© a) 8 a .	.⊗ a⊗.a aa .a	® a ®		a l a	
T S a	a . O a .		a a	⊗ 31. 20	a 199	, a	a ©	•	Р	'.	

Schedule of Investments December 31, 2022

Offsetting of Financial Assets and Derivative Assets

			Gross Amounts of Recognized	Offsetting	g Asset	Co	ollateral	
Counterparty			Assets	or Lia	ability ^(a)	Ple	edged ^(b)	Net Amount
JPM a C a Ba A. © a	,Na a	\$	18,390,503	3	·	\$ (18,39	0,503) \$	ī
(a) R , , a a a 8	a	a , a Sa	a ⊗ . A a La	,a © a ,.	а	a	, aa	, a
() C a a		, a	a /	a a	8	а .Т а © а ©	a aa ,	а

Notes to Schedule of Investments and Other Information

```
U.S. A a B
               B U.S.A a B I . a a - a . a ,US a-
                   a , -a aa
                               а.
ICF
               I 🚱 a E 🚱 a
LIBOR
                 I a O Ra
                 La C a
LLC
                   Pa ,
               S O Fa O Ra
SOFR
               TBA
    144A
                                                  D 🛭 31,2022,
            8 . . 24.6% a. ..
    $135,690,638,
    Vaa a a . 8 . . 8 a a D 8 31,2022.C a aa a . 8 . a a a . 8 . a a a . 8 . a . . a a 8 . R . 8 . 2
    a. 8 aa.a; a ... a a 8 a 8 a.R 8 a.a. ..a a a a a .8 , 8 a 8 a a / . a .8 .
    Ra . . 7-a a D 🔊 31,2022.
    La . 8 ; a . 8 . a a D 8 31,2022.
                                             .. .T a ©a ,
    Par 8 . Par 8 . a a a a, a 8a/
             Saa.
    a , , ,
       .T 🚱 a 👂 a.
                       ⊗ a.
                             Sa a₄ a
                                          .© .⊤ a . ©.
      а.
    TP a . 8 a . 8 . a a 8 . a a 8 a . A I . C a A8 1940, a a , a a a 8 a . . 8 P . . 5% . . a . . 8 . , a 8 a 8
             , 8 .
        8 a ⋅ 8 ⋅ a a a ⋅ a
                                  © a ..
```

Notes to Schedule of Investments and Other Information

Valuation Inputs Summary -- 2--- 1-

Statement of Assets and Liabilities

December 31, 2022

A:			
Uaa,aa (⊗ . \$575,757,905) ⁽¹⁾	\$ 53	88,077,253	
A a,a a (⊗. \$77,226,739)	7	7,233,681	
D		1,090,000	
Vaa a Soa .So aSo.		2,688	
T , , <u>⊠</u>		17,913	
R ❷ a .:		·	
I .		2,867,249	
P . a		570,133	
D , a a ,		226,093	
O a		30,501	
T a A	62	20,115,511	
La .:			
D 🚱. a		125,896	
Caa, 🚱 , a (N 3)	1	9,016,077	
Vaa a aa , 👂 a🚱.		108,320	
Paa ,:			
TBA ⊗ a	4	17,691,367	
Α		234,864	
P .a. ⊗a		155,539	
12 -1 D. a . a . 8 .		101,717	
P a .		51,163	
Ta. a .a		26,535	
T , , 🗵 👂 , a ,		17,913	
C. a.		1,778	
A a a . a . a a15.19 T -6 8 V8 5.3 ((a)-6.4 (15.1 7 3 T 2 67) Tj⊠0 ⊠0.895 0 T ⊠()Tj	⊠-0.0124 T ⊗		-88.104 -1.684 T

Statement of Operations
For the year ended December 31, 2022

I ,	
1 ,	\$ 16,167,889
D , a a ,	1,094,922
Аа . 👂 . 👂 ,	38,111
Uaa. 👂 . 👂 ,	9,475
0 8	167,494

Janus Henderson VIT Flexible Bond Portfolio Statements of Changes in Net Assets

Year ended Year ended December 31, 2022 December 31, 2021

Janus Henderson VIT Flexible Bond Portfolio Financial Highlights

l, aSa,								
Fa,a,a	а	D 🚱	31	2022	2021	2020	2019	2018
N A. Va ,B	Р			\$12.05	\$12.75	\$11.88	\$11.21	\$11.69
⊗ /(L) .	O a	<i>.</i> :						
N , 👂 /(··) ⁽¹⁾			0.26	0.21	0.28	0.34	0.33
N a a a	a /()			(1.90)	(0.33)	0.96	0.72	(0.45)
Ta I, O;	a ,			(1.64)	(0.12)			

Janus Henderson VIT Flexible Bond Portfolio Financial Highlights

S 🛭 Sa 🗸									
Fa,a,a	а	D 🚱	31		2022	2021	2020	2019	2018
N A. Va ,B	Р				\$13.27	\$13.99	\$12.99	\$12.23	\$12.73
	Оа,	:							
N , 😥 /	′() ⁽¹⁾				0.25	0.20	0.28	0.34	0.33
N a a a	a /()				(2.09)	(0.37)	1.05	0.79	(0.50)
T a I . O	a ,			.84	5.746 04	10.009 T ⊠()T	⊠ET⊠, ⊠©O T	8.04 0 56879	9 6511.159 604.2091


Janus Henderson VIT Flexible Bond Portfolio Notes to Financial Statements

Janus Henderson VIT Flexible Bond Portfolio Notes to Financial Statements

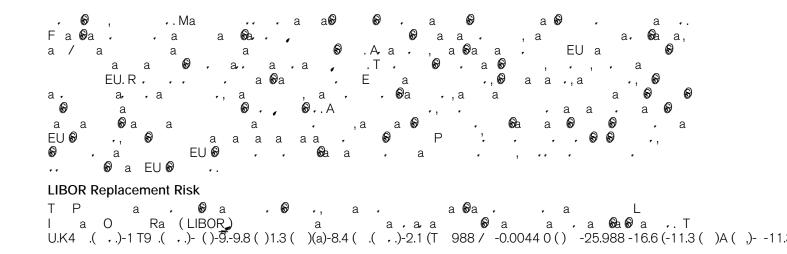
Notes to Financial Statements





Notes to Financial Statements




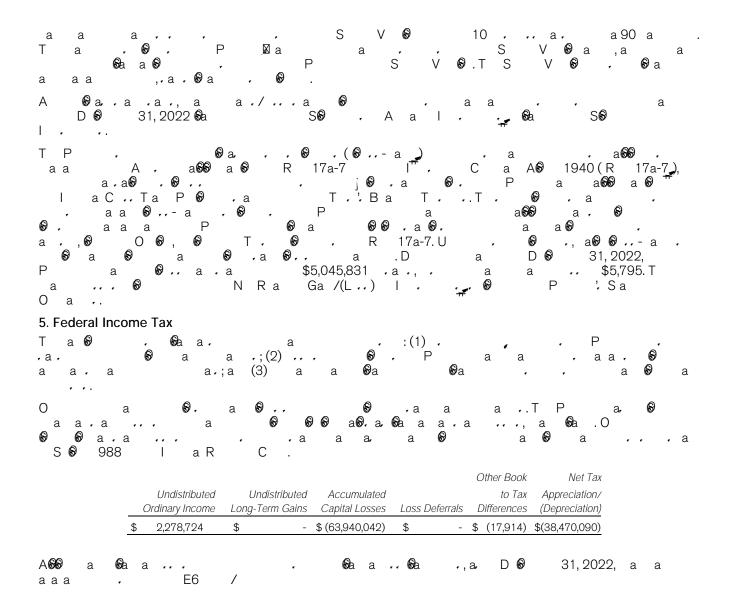
Notes to Financial Statements



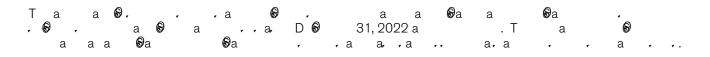









Notes to Financial Statements



	Unrealized	Unrealized	Net Tax Appreciation
Federal Tax Cost	Appreciation	(Depreciation)	(Depreciatio
\$ 653,781,024	\$ 41,762	\$(38,511,852)	\$ (38,470,09



For the year ended December 31, 2022

Distributions

From Ordinary Income	From	Long-Term Capital Gains	Tax R	eturn of Capital	Net I	nvestment Loss
\$ 13,321,465	\$	9,277,768	\$	-	\$	-

For the year ended December 31, 2021

Distributions

From	Ordinary Income	From L	ong-Term Capital Gains	Tax Retu	ırn of Capital	Net Ir	vestment Loss
\$	15,543,824	\$	11,880,640	\$	-	\$	-

Janus Henderson VIT Flexible Bond Portfolio Notes to Financial Statements

7. Purchases and Sales of Investment Securities

Report of Independent Registered Public Accounting Firm

Opinion on the Financial Statements ., ⊗ ., Ja . a.aa . 🛭 . VIT F Ρ (Ja , A, S ., В a aа "P D 🚱 ")a D 🚱 31, 2022, 31, 2022, . a a . а . 🚱 a . 31, 2022, **8** D 🚱 a... D 🚱 а 🚱 а a₿ ٠, a 31, 2022 a **©**a ₁ a a ⊗a, a a. ا .(چې a , a D 🚱 Ρ a 🚱 a a, 31, 2022, a a **⊗** a a**®** D 🚱 31, 2022 a a. . a, 31, 2022 D 🚱 a**8** a, a a**8**8 U Sa, A €a. **Basis for Opinion** T , a 🗞 a , a . . T*XXX()-5. 8 ...5()-11.9(2,)-11.2()-11.2(14.7(4.5(6-0 . a

В Р

Ba T., Ja, A. S., a Sa., Ja, H., VITF


Additional Information (unaudited)

, a ,

Additional Information (unaudited)

• F Ja · H · F P · , T · · · a VITP ' · a 🛭 a · . 🕞 B a · a · 12 · · Ma 31,2022 a · B a · a · 12 · · Ma 31,2022. • F Ja · H · G a R · a & P · , T · · a VITP ' a & a · B a · a · 12 · Ma 31,2022 a · B a · a · 12 · Ma 31,2022.

Additional Information (unaudited)



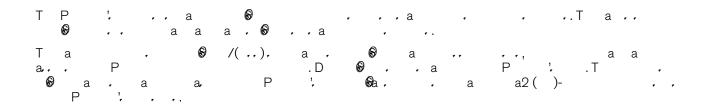
Useful Information About Your Portfolio Report (unaudited)

Management Commentary



Janus Henderson VIT Flexible Bond Portfolio Useful Information About Your Portfolio Report (unaudited)


Useful Information About Your Portfolio Report (unaudited)



Designation Requirements (unaudited)

F a	8 a	, P	. a	а	D 🚱	31, 2022:
S § 163(j) I	, D					89%
Ca a Ga D,					9	9.277.768

Trustees and Officers (unaudited)



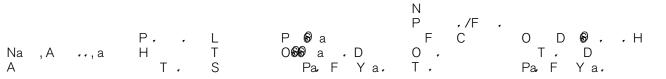
Trustees and Officers (unaudited)

Trustees and Officers (unaudited)

Trustees and Officers (unaudited)

Trustees and Officers (unaudited)

TRUSTEES



```
Independent Trustees
Da B. Ja⊗ ,
                         8/22-
                Τ,
                                         ο Θ,
                                  E 8
151 D S
                         Ρ,
D , CO 80206
                                  T E 🗞 G
                                  I ⊗ ( ⊗ 2018).
DOB: 1958
                                       , P ,
                                        É 8
                                     С
                                  а
                                  O 8 , S a a
                                  Ba a T,
                                  C a
                                  (
                                           a )
                                  (2014-2015), a
                                  È 🛭 V 🗑
                                         a C -
                                  Ρ,
                                        , Wa
                                  Ma a (2009-
2014), a . a
                                  Ρ
                                  (
```

F

а

Trustees and Officers (unaudited)

(

Trustees and Officers (unaudited)

Na , A, a A	Р, , Н Т,	L T S	P So a OSSo a .D Pa.F Ya.	N P ./F . F C O . T .	O D 🛭 , H T , D Pa F Y a ,
Independent Truste	es				
Ga A.P 151 D S D , CO 80206 DOB: 1953	Т	6/16- P .	R .F , P . (2010- 2013) N . M a L I . a & C a .	51	D S MGIC I . C a (a a . a S) (S 2013). F , D S , W . B M a I . a S C a (/S a a . a S) (2013-2021), T . N . M a L I . a S C a (2010-2013) a D S F a R . C a (a a . a a) (2008-2013).
Da L. Wa a 151 D S D , CO 80206 DOB: 1958	Τ,	6/17- P .	R .F , C O a O S ,S V S P · - O a ·,a C F a Sa O D a · Ca a Ma a ,LLC (1988-2006) a T a D a · M a F · (1996-2002).	51	F ,D & La C (2019-2021), I T . , H . G a F . (13 .)(2015- 2017), I T . ,S a Fa A . & A . F . T . , S a Fa M a F T . ,a S a Fa Va a P & T . (28 .)(2013-2017).

Trustees and Officers (unaudited)