

Prospectus

February 28, 2024

U.S. EQUITY

VA U.S. Large Value Portfolio VA U.S. Targeted Value Portfolio

INTERNATIONAL EQUITY

VA International Value Portfolio VA International Small Portfolio

FIXED INCOME

VA Short-Term Fixed Portfolio VA Global Bond Portfolio VIT Inflation-Protected Securities Portfolio

GLOBAL

VA Global Moderate Allocation Portfolio VA Equity Allocation Portfolio

х			
k			2
			3
			4

x

x 6 k 7

x 0

x k 2

x 5

X

k 7

x 20

		20
	x	2
		2
	x	2
		2
	k	22
		23
		25
		25
x		25
		25
	В	26
		26
	x	26
		26
	k	27
		29
		30
		30
х		30
		30
		3
		3
	x	3
		3
	k	32
		34
		35
		35
x		35
		35
		36
		36
	x	36
		37
	k	38
		40
		4
		42
x		42

					42
q					43
					43
	х				43
					44
	k				45
					46
					47
					48
х					48
					48
					49
					49
					49
					50
					5
	k				52
			q		53
k	z	W			53
			q		54
					56
		х			
					0
	k		7		Jx 0006B
		x	7 q	76 0	487
	k	7	q		4 0 0 0 6 B 0 0 0 2 8
	k	76 0		J5	5

	Н	82
		82
Н		82

VA U.S. Large Value Portfolio



Shareholder Fees (fees paid directly from your investment): None

Annual Fund Operating Expenses (expenses that you pay each year as a percentage of the value of your investment)

Management Fee	0.19%
Other Expenses	0.02%
Total Annual Fund Operating Expenses	0.21%

EXAMPLE



1 Year	3 Years	5 Years	10 Years
\$22	\$68	\$118	\$268

PORTFOLIO TURNOVER

)	ı	x	, X	, 0%	3	,	3	("		"
			,		3	3	,	("	")

, ' z x ' ' , k

,

companies with higher market capitalizations generally represent a larger proportion of the portfolio than companies with relatively lower market capitalizations. The Advisor may overweight certain stocks, including smaller companies, lower relative price stocks and/or higher profitability stocks within the large-cap value segment of the U.S. market. An equity issuer is considered to have a low relative price (i.e., a value stock) primarily because it has a low price in relation to its book value. In assessing relative price, the Advisor may consider additional factors such as price to cash flow or price to earnings ratios. An equity issuer is considered to have high profitability because it has high earnings or profits from operations in relation to its book value or assets. The criteria the Advisor uses for assessing relative price and profitability are subject to change from time to time.

As a non-fundamental policy, under normal circumstances, VA U.S. Large Value Portfolio will invest at least 80% of its net assets in securities of large cap U.S. companies. As of the date of this Prospectus, for purposes of the Portfolio, the Advisor considers large cap companies to be companies whose market capitalizations are generally in the highest 90% of total market capitalization or companies whose market capitalizations are larger than or equal to the 1,000th largest U.S. company, whichever results in the higher market capitalization break. Total market capitalization is based on the market capitalization of eligible U.S. operating companies listed on a securities exchange in the United States that is deemed appropriate by the Advisor. Under the Advisor's market capitalization guidelines described above, based on market capitalization data as of December 31, 2023, the market capitalization

Securities Lending Risk: Securities lending involves the risk that the borrower may fail to return the securities in a timely manner or at all. As a result, a fund may lose money and there may be a delay in recovering the loaned securities. A fund could also lose money if it does not recover the securities and/or the value of the collateral falls, including the value of investments made with cash collateral. Securities lending also may have certain adverse tax consequences.

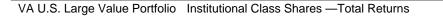
Operational Risk: Operational risks include human error, changes in personnel, system changes, faults in communication, and failures in systems, technology, or processes. Various operational events or circumstances are outside a fund's or its advisor's control, including instances at third parties. A fund and its advisor seek to reduce these operational risks through controls and procedures. However, measures that seek to reduce these operational risks through controls and procedures every possible risk and may be inadequate to address these risks.

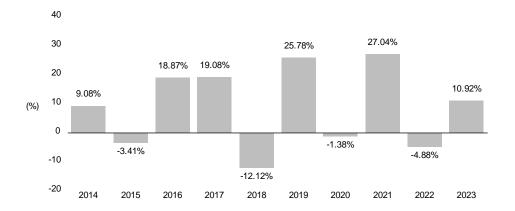
Cyber Security Risk: A fund and its service providers' use of internet, technology and information systems may expose the fund to potential risks linked to cyber security breaches of those technological or information systems. Cyber security breaches, amongst other things, could allow an unauthorized party to gain access to proprietary information, customer data, or fund assets, or cause the fund and/or its service providers to suffer data corruption or lose operational functionality.

Performance

The bar chart and table immediately following illustrate the variability of the Portfolio's returns and are meant to provide some indication of the risks of investing in the Portfolio. The bar chart shows the changes in the Portfolio's performance from year to year. The performance reflected in the bar chart for the Portfolio does not reflect any insurance company separate account charges, which if reflected would lower returns. The table illustrates how annualized returns for certain periods, both before and after taxes, compare with those of a broad measure of market performance. The table also includes the performance of an additional index with a similar investment universe as the Portfolio. The Portfolio's past performance (before and after taxes) is not an indication of future information results. Updated performance for the Portfolio can be obtained by visiting https://www.dimensional.com/us-en/funds.

The after-tax returns presented in the table for the Portfolio are calculated using the historical highest individual federal marginal income tax rates and do not reflect the impact of state and local taxes. Actual after-tax returns depend on an investor's tax situation and may differ from those shown in the table. In addition, the after-tax returns shown are not relevant to investors who hold shares of the Portfolio through tax-advantaged arrangements, such as 401(k) plans or individual retirement accounts.





January 2014-December 2023Highest QuarterLowest Quarter18.43% 2020, Q4-31.69% 2020, Q1

Annualized Returns (%) Periods ended December 31, 2023

	1 Year	5 Years	10 Years
VA U.S. Large Value Portfolio			
Return Before Taxes	10.92%	10.71%	8.10%
Return After Taxes on Distributions	9.55%	9.59%	6.74%
Return After Taxes on Distributions and Sale of Portfolio Shares	6.68%	8.04%	5.95%
Russell 1000 [®] Value Index			
(reflects no deduction for fees, expenses or taxes)	11.46%		

VA U.S. Targeted Value Portfolio

Investment Objective

The investment objective of the VA U.S. Targeted Value Portfolio (the "Portfolio") is to achieve long-term capital appreciation.

Fees and Expenses of the Portfolio

outstanding times its price per share. Under a market capitalization weighted approach, companies with higher

VA U.S. Targeted Value Portfolio

Purchase and Redemption of Fund Shares

Shares of the Portfolio are sold only to insurance company separate accounts or to other investment companies funded by insurance company separate accounts. Purchases and redemptions of shares of the Portfolio by a separate account will be effected at the net asset value per share. Contract owners do not deal directly with the Portfolio with respect to the acquisition or redemption of shares of the Portfolio. Please see the prospectus of the insurance company separate account for information regarding the purchase and redemption of shares of the Portfolio.

Tax Information

VA International Value Portfolio

Investment Objective

The investment objective of the VA International Value Portfolio (the "Portfolio") is to achieve long-term capital appreciation.

Fees and Expenses of the Portfolio

This table describes the fees and expenses you may pay if you buy, hold or sell shares of the Portfolio. The expenses in the table do not include any fees or charges imposed by the variable insurance contract. If such fees and charges were included, the expenses would be higher.

Shareholder Fees (fees paid directly from your investment): None

Annual Fund Operating Expenses (expenses that you pay each year as a percentage of the value of your investment)

Management Fee	0.25%
Other Expenses	0.02%
Total Annual Fund Operating Expenses	0.27%

EXAMPLE

This Example is meant to help you compare the cost of investing in the Portfolio with the cost of investing in other funds. The Example does not include any fees or charges imposed by the variable insurance contract and if such fees were included, expenses would be higher. The Example assumes that you invest \$10,000 in the Portfolio for the time periods indicated. The Example also assumes that your investment has a 5% return each year and that the Portfolio's operating expenses remain the same. Although your actual costs may be higher or lower, based on these assumptions your costs whether you redeem or hold your shares would be:

1 Year	3 Years	5 Years	10 Years
\$28	\$87	\$152	\$343

PORTFOLIO TURNOVER

A fund generally pays transaction costs, such as commissions, when it buys and sells securities (or "turns over" its portfolio). A higher portfolio turnover may indicate higher transaction costs. These costs, which are not reflected in Annual Fund Operating Expenses or in the Example, affect the Portfolio's performance. During the most recent fiscal year, the Portfolio's portfolio turnover rate was 14% of the average value of its investment portfolio.

Principal Investment Strategies

To achieve the VA International Value Portfolio's investment objective, Dimensional Fund Advisors LP (the "Advisor") implements an integrated investment approach that combines research, portfolio design, portfolio management, and trading functions. As further described below, the Portfolio's design emphasizes long-term drivers of expected returns identified by the Advisor's research, while balancing risk through broad diversification across companies and sectors. The Advisor's portfolio management and trading processes further balance those long-term drivers of expected returns with shorter-term drivers of expected returns and trading costs.

The VA International Value Portfolio is designed to purchase securities of large non-U.S. companies in countries with developed markets that the Advisor determines to be value stocks. A company's market capitalization is the number of its shares outstanding times its price per share. Under a market capitalization weighted approach, companies with

higher market capitalizations generally represent a larger proportion of the Portfolio than companies with relatively lower market capitalizations. The Advisor may overweight certain stocks, including smaller companies, lower relative price stocks and/or higher profitability stocks within the large-cap value segment of developed ex U.S. markets. An equity issuer is considered to have a low relative price (i.e., a value stock) primarily because it has a low price in relation to its book value. In assessing relative price, the Advisor may consider additional factors such as price to cash flow or price to earnings ratios. An equity issuer is considered to have high profitability because it has high earnings or profits from operations in relation to its book value or assets. The criteria the Advisor uses for assessing relative price and profitability are subject to change from time to time.

The VA International Value Portfolio intends to purchase securities of large companies associated with developed market countries that the Advisor has designated as approved markets. The Advisor determines the minimum market capitalization of a large company with respect to each country or region in which the Portfolio invests. Based on market capitalization data as of December 31, 2023, for the Portfolio, the market capitalization of a large company in any country or region in which the Portfolio invests would be \$1,457 million or above. This threshold will change due to market conditions.

The Advisor may also increase or reduce the VA International Value Portfolio's exposure to an eligible company, or exclude a company, based on shorter-term considerations, such as a company's price momentum and short-run reversals. In addition, the Advisor seeks to reduce trading costs using a flexible trading approach that looks for opportunities to participate in the available market liquidity, while managing turnover and explicit transaction costs.

The VA International Value Portfolio also may gain exposure to companies associated with approved markets by purchasing equity securities in the form of depositary receipts, which may be listed or traded outside the issuer's domicile country. The Portfolio may purchase or sell futures contracts and options on futures contracts for foreign or U.S. equity securities and indices to increase or decrease equity market exposure based on actual or expected cash inflows to or outflows from the Portfolio. Because many of the Portfolio's investments may be denominated in foreign currencies, the Portfolio may enter into foreign currency exchange transactions, including foreign currency forward contracts, in connection with the settlement of foreign securities or to transfer cash balances from one currency to another currency.

The VA International Value Portfolio may lend its portfolio securities to generate additional income.

Principal Risks

Because the value of your investment in the Portfolio will fluctuate, there is the risk that you will lose money. An investment in the Portfolio is not a deposit of a bank and is not insured or guaranteed by the Federal Deposit Insurance Corporation or any other government agency. The following is a description of principal risks of investing in the Portfolio.

Equity Market Risk: Even a long-term investment approach cannot guarantee a profit. Economic, market, political, and issuer-specific conditions and events will cause the value of equity securities, and a fund that owns them, to rise or fall. Stock markets are volatile, with periods of rising prices and periods of falling prices.

Value Investment Risk: Value stocks may perform differently from the market as a whole and an investment strategy purchasing these securities may cause a fund to at times underperform equity funds that use other investment strategies. Value stocks can react differently to political, economic, and industry developments than the market as a whole and other types of stocks. Value stocks also may underperform the market for long periods of time.

Profitability Investment Risk: High relative profitability stocks may perform differently from the market as a whole and an investment strategy purchasing these securities may cause a fund to at times underperform equity funds that use other investment strategies.

Foreign Securities and Currencies Risk: Foreign securities prices may decline or fluctuate because of: (a) economic or political actions of foreign governments, and/or (b) less regulated or liquid securities markets. Investors holding these securities may also be exposed to foreign currency risk (the possibility that foreign currency will fluctuate in value against the U.S. dollar or that a foreign government will convert, or be forced to convert, its currency to another currency, changing its value against the U.S. dollar). The Portfolio does not hedge foreign currency risk.

Depositary receipts are generally subject to the same risks as the foreign securities that they evidence or into which they may be converted. In addition, the underlying issuers of certain depositary receipts, particularly unsponsored or unregistered depositary receipts, are under no obligation to distribute shareholder communications to the holders of such receipts, or to pass through to them any voting rights with respect to the deposited securities. Depositary receipts that are not sponsored by the issuer may be less liquid and there may be less readily available public information about the issuer.

Derivatives Risk: Derivatives are instruments, such as futures contracts, and options thereon, and foreign currency forward contracts, whose value is derived from that of other assets, rates or indices. The use of derivatives for non-hedging purposes may be considered to carry more risk than other types of investments. When a fund uses derivatives, the fund will be directly exposed to the risks of those derivatives. Derivative instruments are subject to a number of risks including counterparty, settlement, liquidity, interest rate, market, credit and management risks, as well as the risk of improper valuation. Changes in the value of a derivative may not correlate perfectly with the underlying asset, rate or index, and a fund could lose more than the principal amount invested.

Securities Lending Risk: Securities lending involves the risk that the borrower may fail to return the securities in a timely manner or at all. As a result, a fund may lose money and there may be a delay in recovering the loaned securities. A fund could also lose money if it does not recover the securities and/or the value of the collateral falls, including the value of investments made with cash collateral. Securities lending also may have certain adverse tax consequences.

Operational Risk: Operational risks include human error, changes in personnel, system changes, faults in

VA International Value Portfolio

Purchase and Redemption of Fund Shares

Shares of the Portfolio are sold only to insurance company separate accounts or to other investment companies funded by insurance company separate accounts. Purchases and redemptions of shares of the Portfolio by a separate account will be effected at the net asset value per share. Contract owners do not deal directly with the Portfolio with respect to the acquisition or redemption of shares of the Portfolio. Please see the prospectus of the

VA International Small Portfolio

receipts that are not sponsored by the issuer may be less liquid and there may be less readily available public information about the issuer.

Small Company Risk: Securities of small companies are often less liquid than those of large companies and this could make it difficult to sell a small company security at a desired time or price. As a result, small company stocks may fluctuate relatively more in price. In general, smaller capitalization companies are also more vulnerable than larger companies to adverse business or economic developments and they may have more limited resources.

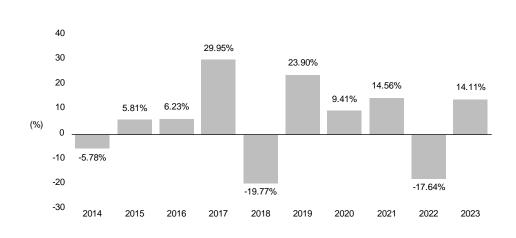
Profitability Investment Risk: High relative profitability stocks may perform differently from the market as a whole and an investment strategy purchasing these securities may cause a fund to at times underperform equity funds that use other investment strategies.

Value Investment Risk: Value stocks may perform differently from the market as a whole and an investment strategy purchasing these securities may cause a fund to at times underperform equity funds that use other investment strategies. Value stocks can react differently to political, economic, and industry developments than the market as a whole and other types of stocks. Value stocks also may underperform the market for long periods of time.

Derivatives Risk: Derivatives are instruments, such as futures contracts, and options thereon, and foreign currency forward contracts, whose value is derived from that of other assets, rates or indices. The use of derivatives for non-hedging purposes may be considered to carry more risk than other types of investments. When a fund uses derivatives, the fund will be directly exposed to the risks of those derivatives. Derivative instruments are subject to a number of risks including counterparty, settlement, liquidity, interest rate, market, credit and management risks, as well as the risk of improper valuation. Changes in the value of a derivative may not correlate perfectly with the

The after-tax returns presented in the table for the Portfolio are calculated using the historical highest individual federal marginal income tax rates and do not reflect the impact of state and local taxes. Actual after-tax returns depend on an investor's tax situation and may differ from those shown in the table. In addition, the after-tax returns shown are not relevant to investors who hold shares of the Portfolio through tax-advantaged arrangements, such as 401(k) plans or individual retirement accounts.

Institutional Class Shares —Total Returns



January 2014-December 2023 Highest Quarter 21.42% 2020, Q2 -30.27% 2020, Q1

Annualized Returns (%) Periods ended December 31, 2023			
	1 Year	5 Years	10 Years
VA International Small Portfolio			
Return Before Taxes	14.11%	7.86%	4.89%
Return After Taxes on Distributions	12.64%	6.04%	3.12%
Return After Taxes on Distributions and Sale of Portfolio Shares	8.30%	5.56%	3.18%
MSCI World ex USA Small Cap Index (net dividends)			
(reflects no deduction for fees, expenses or taxes on sales)	12.62%	7.05%	4.63%
MSCI World ex USA Index (net dividends) ¹			
(reflects no deduction for fees, expenses or taxes on sales)	17.94%	8.45%	4.32%

^{1.} Effective February 28, 2024, the Portfolio incorporated this broad-based securities market index to reflect the overall applicable securities market of the Portfolio.

Investment Advisor/Portfolio Management

VA International Small Portfolio

Dimensional Fund Advisors LP serves as the investment advisor for the Portfolio. Dimensional Fund Advisors Ltd. and DFA Australia Limited serve as the sub-advisors for the Portfolio. The following individuals are responsible for leading the day-to-day management of the Portfolio:

- Jed S. Fogdall, Global Head of Portfolio Management, Chairman of the Investment Committee, Vice President, and Senior Portfolio Manager of the Advisor, has been a portfolio manager of the Portfolio since 2010.
- Arun C. Keswani, Vice President and Senior Portfolio Manager of the Advisor, has been a portfolio manager of the Portfolio since 2015.

• Joel P. Schneider, Deputy Head of Portfolio Management, North America, member of the Investment Committee, Vice President, and Senior Portfolio Manager of the Advisor, has been a portfolio manager of the Portfolio since 2020.

Purchase and Redemption of Fund Shares

Shares of the Portfolio are sold only to insurance company separate accounts or to other investment companies funded by insurance company separate accounts. Purchases and redemptions of shares of the Portfolio by a separate account will be effected at the net asset value per share. Contract owners do not deal directly with the Portfolio with respect to the acquisition or redemption of shares of the Portfolio. Please see the prospectus of the insurance company separate account for information regarding the purchase and redemption of shares of the Portfolio.

Tax Information

VA Short-Term Fixed Portfolio

Investment Objective

The investment objective of the VA Short-Term Fixed Portfolio (the "Portfolio") is to achieve a stable real return in excess of the rate of inflation with a minimum of risk.

Fees and Expenses of the Portfolio

This table describes the fees and expenses you may pay if you buy, hold or sell shares of the Portfolio. The expenses in the table do not include any fees or charges imposed by the variable insurance contract. If such fees and charges were included, the expenses would be higher.

Shareholder Fees (fees paid directly from your investment): None

Annual Fund Operating Expenses (expenses that you pay each year as a percentage of the value of your investment)

Management Fee	0.10%
Other Expenses	0.02%
Total Annual Fund Operating Expenses	0.12%

EXAMPLE

This Example is meant to help you compare the cost of investing in the Portfolio with the cost of investing in other funds. The Example does not include any fees or charges imposed by the variable insurance contract and if such fees were included, expenses would be higher. The Example assumes that you invest \$10,000 in the Portfolio for the time periods indicated. The Example also assumes that your investment has a 5% return each year and that the Portfolio's operating expenses remain the same. Although your actual costs may be higher or lower, based on these assumptions your costs whether you redeem or hold your shares would be:

1 Year	3 Years	5 Years	10 Years
\$12	\$39	\$68	\$154

PORTFOLIO TURNOVER

A fund generally pays transaction costs, such as commissions, when it buys and sells securities (or "turns over" its portfolio). A higher portfolio turnover may indicate higher transaction costs. These costs, which are not reflected in Annual Fund Operating Expenses or in the Example, affect the Portfolio's performance. During the most recent fiscal year, the Portfolio's portfolio turnover rate was 61% of the average value of its investment portfolio.

Principal Investment Strategies

The VA Short-Term Fixed Portfolio seeks to achieve its investment objective by generally investing in a universe of high quality fixed income securities that typically mature in one year or less from the date of settlement. The Portfolio may, however, take a large position in securities maturing within two years from the date of settlement when higher yields are available. The Portfolio purchases U.S. government obligations, U.S. government agency obligations, dollar-denominated obligations of foreign issuers issued in the U.S., securities of domestic, or foreign issuers denominated in U.S. dollars but not trading in the U.S., foreign government and agency obligations, bank obligations, including U.S. subsidiaries and branches of foreign banks, corporate obligations, commercial paper, repurchase agreements, obligations of supranational organizations and affiliated and unaffiliated registered and unregistered money market funds. The fixed income securities in which the Portfolio invests are considered investment grade at the time of purchase (e.g., rated AAA to BBB- by S&P Global Ratings ("S&P") or Fitch Ratings

Ltd. ("Fitch") or Aaa to Baa3 by Moody's Investor's Service, Inc. ("Moody's")). As a non-fundamental policy, under normal circumstances, the Portfolio will invest at least 80% of its net assets in fixed income securities and maintain a weighted average maturity that will not exceed one year. The Portfolio principally invests in certificates of deposit,

Updated performance information for the Portfolio can be obtained by visiting https://www.dimensional.com/us-en/funds.

The after-tax returns presented in the table for the Portfolio are calculated using the historical highest individual federal marginal income tax rates and do not reflect the impact of state and local taxes. Actual after-tax returns depend on an investor's tax situation and may differ from those shown in the table. In addition, the after-tax returns shown are not relevant to investors who hold shares of the Portfolio through tax-advantaged arrangements, such as 401(k) plans or individual retirement accounts.

- David A. Plecha, H x , (995)

,

,

,

,

•

VA Global Bond Portfolio

x X


, Н ,

Income Risk: k k

Call Risk: k k x

Derivatives Risk:

, k H x,



) k W

- David A. Plecha, H x , (995)
- Joseph F. Kolerich, H x , ,

,

,

,

Travis A. Meldau,
2020

, 20 2 ,

,

VIT Inflation-Protected Securities Portfolio



Shareholder Fees (fees paid directly from your investment): None

Annual Fund Operating Expenses (expenses that you pay each year as a percentage of the value of your investment)

Management Fee	0.09%
Other Expenses	0.02%
Total Annual Fund Operating Expenses	0.11%


,

EXAMPLE



1 Ye

3 Yea



z 25% , k

k , k

Risks of Investing for Inflation Protection: B

, , , , W х х , х (х), х k

Income Risk: , k k , ,

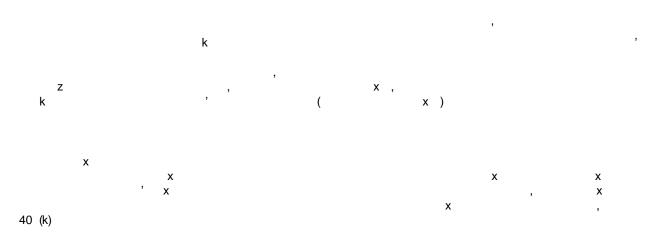
,

,

,

Derivatives Risk:

(k ,) Н k W k х , , k W х k , k k k, , q k, , , ,





,

, ,

January 2016-December 2023					
Highest Quarter	Lowest Quarter				
4.89% 2016, Q1	-6.40% 2022, Q2				

Annualized Returns (%) Periods ended December 31, 2023

			Since
	1 Year	5 Years	Inception
VIT Inflation-Protected Securities Portfolio			
Return Before Taxes	4.02%	3.10%	2.11% ¹
Return After Taxes on Distributions	2.38%	1.38%	0.80% ¹
Return After Taxes on Distributions and Sale of Portfolio Shares	2.37%	1.71%	1.08% ¹
Return Before Taxes Return After Taxes on Distributions	4.02% 2.38%	3.10% 1.38%	2.11% 0.80%

, k , q x , q x , q x , q x , q , q , 25% 45% x ,

x q x k , , () q , , , k z z , , , q ('' ''); (2)

q х z) k k k k z (, q́ (3) x k ; , k k , , , , ,

, BJ k B , k k k

Fund of Funds Risk:

Profitability Investment Risk	: H		k			k q	
Value Investment Risk:	k				k q	Ч	
k	k	k	3	,	k		k
Small and Mid-Cap Compa	any Risk: k					q	
, Z			k			,	

Emerging Markets Risk:



, X

,

х

q

,

k

Securities Lending Risk: k


,

q

Liquidity Risk: q k x q , , , q , , , q k k x q k k x q k k k

Operational Risk: k , , , , , , , , , , , , , , , k H , k k k q

k q k



40 (k)

VA Global Moderate Allocation Portfolio Institutional Class Shares —Total Returns

January 2014-December 2023Highest QuarterLowest Quarter14.04% 2020, Q2-16.53% 2020, Q1


Annualized Returns (%) Periods ended December 31, 2023

- David A. Plecha, H x , , , , ,

- Ashish P. Bhagwanjee, , 2020 ,

q

VA Equity Allocation Portfolio



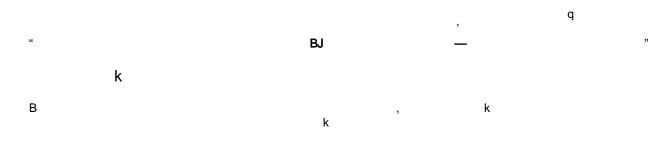
Shareholder Fees (fees paid directly from your investment): None

Annual Fund Operating Expenses (expenses that you pay each year as a percentage of the value of your investment)

Management Fee	0.27%
Other Expenses	0.02%
Acquired Fund Fees & Expenses	0.20%
Total Annual Fund Operating Expenses	0.49%
Fee Waiver and/or Expense Reimbursement ¹	0.18%
Total Annual Fund Operating Expenses After Fee Waiver and/or Expense Reimbursement	0.31%

¹ Dimensional Fund Advisors LP (the "Advisor") has agreed to waive certain fees and in certain instances, assume certain expenses of the Portfolio. The Fee Waiver and/or Expense Assumption Agreement for the Portfolio will remain in effect through February 28, 2025, and may only be terminated by the Fund's Board of Directors prior to that date. Under certain circumstances, the Advisor retains the right to seek reimbursement for any fees previously waived and/or expenses previously assumed up to thirty-six months after such fee waiver and/or expense assumption.

EXAMPLE



Profitability Investment Risk: H

Value Investment Risk: k k q k , , , k k k k k

k

k q


Securities Lending Risk: k

,

, x q

 Operational Risk:
 k
 ,
 ,
 ,
 ,
 ,
 ,
 ,
 ,
 ,
 ,
 ,
 ,
 ,
 ,
 ,
 ,
 ,
 ,
 ,
 ,
 ,
 ,
 ,
 ,
 ,
 ,
 ,
 ,
 ,
 ,
 ,
 ,
 ,
 ,
 ,
 ,
 ,
 ,
 ,
 ,
 ,
 ,
 ,
 ,
 ,
 ,
 ,
 ,
 ,
 ,
 ,
 ,
 ,
 ,
 ,
 ,
 ,
 ,
 ,
 ,
 ,
 ,
 ,
 ,
 ,
 ,
 ,
 ,
 ,
 ,
 ,
 ,
 ,
 ,
 ,
 ,
 ,
 ,
 ,
 ,
 ,
 ,
 ,
 ,
 ,
 ,
 ,
 ,
 ,
 ,
 ,
 ,
 ,
 ,
 ,
 ,
 ,
 ,
 ,
 ,
 ,
 ,
 ,
 ,

Cyber Security Risk: x k k , , Z , , , Z



46

VA Equity Allocation Portfolio Institutional Class Shares — Total Returns

January 2018-December 2023Highest QuarterLowest Quarter20.70% 2020, Q2-26.56% 2020, Q1

• Mary T. Phillips, H

20 9

• Ashish P. Bhagwanjee,

q

2020


, , ,

,

,



VA International Value Portfolio



	,				k
			k	q	
x			R		


VA International Small Portfolio

х



United Kingdom Small Company Segment

z k



			k			
k , q , x 55% 75% 25% 45% x	W q	, q _,	q q	, q		
q , x 55% 75% , 35% k q	q , 020%	x	q , 0 5% k q	, 0		
x , , , , , , , , , , , , , , , , , , ,	3		q W			
VA Global Moderate Allocation Portfolio						
Domestic Equity Underlying Funds— q 2		,	q	,		
International Equity Underlying Funds—	q	,	k	q,		
Fixed Income Underlying Funds— Y x , B	x	x	,	н		
VA Equity Allocation Portfolio						
Domestic Equity Underlying Funds— , q	,			,		
International Equity Underlying Funds—	q	,	k	q,		

,

,

,

q

,

The percentage allocation of the assets of the U.S. Core Equity 1 Portfolio to securities of the largest U.S. high relative price companies as defined above will generally be reduced from between 2.5% and 25% of their percentage weight in the U.S. Universe. For example, as of December 31, 2023, securities of the largest U.S. high relative price companies comprised 49% of the U.S. Universe and the Advisor allocated approximately 40% of the U.S. Core Equity 1 Portfolio to securities of the largest U.S. high relative price companies. The percentage by which the U.S. Core Equity 1 Portfolio's allocation to securities of the largest U.S. high relative price companies is reduced will change due to market movements.

The Advisor may also increase or reduce the U.S. Core Equity 1 Portfolio's exposure to an eligible company, or exclude a company, based on shorter-term considerations, such as a company's price momentum, short-run reversals, and investment characteristics. In assessing a company's investment characteristics, the Advisor considers ratios such as recent changes in assets divided by total assets. The criteria the Advisor uses for assessing a company's investment characteristics are subject to change from time to time. In addition, the Advisor seeks to reduce trading costs using a flexible trading approach that looks for opportunities to participate in the available market liquidity, while managing turnover and explicit transaction costs.

U.S. Core Equity 2 Portfolio—The investment objective of the U.S. Core Equity 2 Portfolio is to achieve long-term capital appreciation. The Portfolio is designed to purchase a broad and diverse group of equity securities of U.S. companies. The Portfolio invests in companies of all sizes, with increased exposure to smaller capitalization, lower

Ordinarily, portfolio companies will not be sold except to reflect additions or deletions of the companies that comprise the S&P 500[®] Index, including as a result of mergers, reorganizations and similar transactions and, to the extent necessary, to provide cash to pay redemptions of the U.S. Large Company Portfolio's shares. Given the impact on prices of securities affected by the reconstitution of the S&P 500[®] Index around the time of a reconstitution date, the U.S. Large Company Portfolio may purchase or sell securities that may be impacted by the reconstitution before or after the reconstitution date of the S&P 500[®] Index.

About the S&P 500[®] Index: The Standard & Poor's 500 Composite Stock Price Index[®] is market capitalization weighted (adjusted for free float). Its performance is usually cyclical because it reflects periods when stock prices generally rise or fall. For information concerning S&P Global Ratings, a division of The McGraw Hill Companies ("S&P"), and disclaimers of S&P with respect to the U.S. Large Company Portfolio, see **"Standard & Poor's—Information and Disclaimers"** in the Portfolio's SAI.

International Equity Underlying Funds

International Core Equity Portfolio —The investment objective of the International Core Equity Portfolio is to achieve long-term capital appreciation. The International Core Equity Portfolio is designed to purchase a broad and diverse group of equity securities of non-U.S. companies in developed markets. The Portfolio invests in companies of all sizes, with increased exposure to smaller capitalization, lower relative price, and higher profitability companies as compared to their representation in the International Universe. For purposes of this Portfolio, the Advisor defines the International Universe as a market capitalization weighted set (e.gred to tv&ah8 Tm Lar-62(the)] TJ 1 0 0 -1 0 ("mu to

reduce trading costs using a flexible trading approach that looks for opportunities to participate in the available market liquidity, while managing turnover and explicit transaction costs.

Emerging Markets Core Equity Portfolio —The investment objective of the Emerging Markets Core Equity Portfolio is to achieve long-term capital appreciation. The Emerging Markets Core Equity Portfolio is designed to purchase a broad and diverse group of equity securities associated with emerging markets, which may include frontier markets (emerging market countries in an earlier stage of development), authorized for investment by the Advisor's Investment Committee ("Approved Markets"). The Portfolio invests in companies of all sizes, with increased exposure to smaller capitalization, lower relative price, and higher profitability companies. The Portfolio's increased exposure to smaller capitalization, lower relative price, and higher profitability companies may be achieved by decreasing the allocation of the Portfolio's assets to larger capitalization, higher relative price, or lower profitability companies. An equity issuer is considered to have a high relative price (i.e., a growth stock) primarily because it has a high price in relation to its book value. An equity issuer is considered to have a low relative price, the Advisor may consider additional factors such as price to cash flow or price to earnings ratios. An equity issuer is considered to have high profitability because it has high earnings or profits from operations in relation to its book value or assets. The criteria the Advisor uses for assessing relative price and profitability are subject to change from time to time.

The Emerging Markets Core Equity Portfolio may purchase or sell futures contracts and options on futures contracts for Approved Market or other equity market securities and indices, including those of the United States, to increase or decrease equity market exposure based on actual or expected cash inflows to or outflows from the Portfolio. Because many of the Portfolio's investments may be denominated in foreign currencies, the Portfolio may enter into foreign currency exchange transactions, including foreign currency forward contracts, in connection with the settlement of foreign securities or to transfer cash balances from one currency to another currency.

The Advisor may also increase or reduce the Emerging Markets Core Equity Portfolio's exposure to an eligible company, or exclude a company, based on shorter-term considerations, such as a company's price momentum, short-run reversals, and investment characteristics. In assessing a company's investment characteristics, the Advisor considers ratios such as recent changes in assets divided by total assets. The criteria the Advisor uses for assessing a company's investment characteristics are subject to change from time to time. In addition, the Advisor seeks to reduce trading costs using a flexible trading approach that looks for opportunities to participate in the available market liquidity, while managing turnover and explicit transaction costs.

The Emerging Markets Core Equity Portfolio may also invest in China A-shares (equity securities of companies listed in China) that are accessible through the Shanghai-Hong Kong Stock Connect program or the Shenzhen-Hong Kong Stock Connect program (together "Stock Connect") and variable interest entities (special structures that utilize contractual arrangements to provide exposure to certain Chinese companies).

DFA International Real Estate Securities Portfolio—The DFA International Real Estate Securities Portfolio, using a market capitalization weighted approach, purchases a broad and diverse set of securities of non-U.S. companies principally engaged in the real estate industry, including developed and emerging markets, with a particular focus on non-U.S. REITs and companies the Advisor considers to be REIT-like entities. The Portfolio invests in companies of all sizes. A company's market capitalization is the number of its shares outstanding times its price per share. Under a market capitalization weighted approach, companies with higher market capitalizations generally represent

securities of companies in the real estate industry. The Portfolio concentrates (i.e., invests more than 25% of its net assets) its investments in securities of companies in the real estate industry. The Portfolio generally considers a company to be principally engaged in the real estate industry if the company (i) derives at least 50% of its revenue or profits from the ownership, management, development, construction, or sale of residential, commercial, industrial, or other real estate; (ii) has at least 50% of the value of its assets invested in residential, commercial, industrial, or other real estate; or (iii) is organized as a REIT or REIT-like entity.

Approved Markets for International Equity Underlying Funds.

As of the date of this Prospectus, the International Core Equity Portfolio may invest in the stocks of companies associated with the following countries designated by the Advisor as Approved Markets: Australia, Austria, Belgium, Canada, Denmark, Finland, France, Germany, Hong Kong, Ireland, Israel, Italy, Japan, the Netherlands, New Zealand, Norway, Portugal, Singapore, Spain, Sweden, Switzerland, and the United Kingdom. The Emerging Markets Core Equity Portfolio, as of the date of this Prospectus, may invest in the following emerging markets countries that are designated by the Advisor as Approved Markets: Brazil, Chile, China, Colombia, Czech Republic, Egypt, Greece, Hungary, India, Indonesia, Kuwait, Malaysia, Mexico, the Philippines, Peru, Poland, Qatar, Saudi Arabia, South Africa, South Korea, Taiwan, Thailand, Turkey and United Arab Emirates. The DFA International Real Estate Securities Portfolio, as of the date of this Prospectus, may invest in the stocks of companies associated with the following countries designated by the Advisor as Approved Markets: Australia, Belgium, Canada, China, France, Germany, Greece, Hong Kong, India, Ireland, Italy, Japan, Malaysia, Mexico, the Netherlands, New Zealand, the Philippines, Saudi Arabia, Singapore, South Africa, South Korea, Spain, Taiwan, Thailand, Turkey and the United Kingdom. The Advisor will determine, in its discretion, when and whether to invest in countries that have been authorized as Approved Markets for the International Core Equity Portfolio, Emerging Markets Core Equity Portfolio and DFA International Real Estate Securities Portfolio (each an "International Equity Underlying Fund," and together, the "International Equity Underlying Funds"), depending on a number of factors, including, but not limited to, asset growth in the Underlying Fund, constraints imposed in Approved Markets, and other characteristics of each country's markets. The Investment Committee of the Advisor also may authorize other markets for investment in the future, in addition to the Approved Markets identified above, or may remove one or more markets from the list of Approved Markets for an Underlying Fund. Although the Advisor does not intend to purchase securities not associated with an Approved Market, an Underlying Fund may acquire such securities in connection with corporate actions or other reorganizations or transactions with respect to securities that are held by the Underlying Fund from time to time. Also, an Underlying Fund may continue to hold investments in countries that are not currently designated as Approved Markets, but had been authorized for investment in the past, and may reinvest distributions received in connection with such existing investments in such previously Approved Markets.

The International Equity Underlying Funds invest in securities of Approved Markets (as identified above) listed on bona fide securities exchanges or traded on the over-the-counter markets. These exchanges or over-the-counter markets may be either within or outside the issuer's domicile country. For example, the securities may be listed or traded in the form of European Depositary Receipts ("EDRs"), Global Depositary Receipts ("GDRs"), American Depositary Receipts ("ADRs"), or other types of depositary receipts (including nonvoting depositary receipts) or may be listed on bona fide securities exchanges in more than one country. An International Equity Underlying Fund will consider for purchase securities that are associated with an Approved Market ("Approved Market Securities"). Approved Market Securities are: (a) securities of companies that are organized under the laws of, or maintain their principal place of business in, an Approved Market; (b) securities for which the principal trading market is in an Approved Market; (c) securities issued or guaranteed by the government of an Approved Market, its agencies or instrumentalities, or the central bank of such country or territory; (d) securities of companies that derive at least 50% of their assets in Approved Markets; h64rserv560 -1 0e-64(Approved)3r7e1r Internati6al Eroved

Fixed Income Underlying Funds

DFA Two-Year Global Fixed Income Portfolio—The investment objective of the DFA Two-Year Global Fixed Income Portfolio (the "Two-Year Global Portfolio") is to maximize total returns consistent with preservation of capital. The Portfolio seeks to maximize total returns from a universe of U.S. and foreign debt securities maturing in three years

of three years or less. Duration is a measure of the sensitivity of a security's price to changes in interest rates. The longer a security's duration, the more sensitive it will be to changes in interest rates. In making purchase decisions, if the expected term premium is greater for longer-term securities in the eligible maturity range, the Advisor will focus investment in the longer-term area, otherwise, the Portfolio will focus investment in the shorter-term area of the eligible maturity range. In addition, the Portfolio is authorized to invest more than 25% of its total assets in U.S. Treasury bonds, bills and notes, and obligations of federal agencies and instrumentalities.

Because many of the Selectively Hedged Global Portfolio's investments may be denominated in foreign currencies, the Portfolio may also enter into foreign currency forward contracts to attempt to protect against uncertainty in the level of future foreign currency rates, to hedge against fluctuations in currency exchange rates or to transfer balances from one currency to another. Alternatively, the Portfolio may leave all or some of the currency exposure unhedged. The decision to hedge the Portfolio's currency exposure with respect to a foreign market will be based on, among other things, a comparison of the respective foreign and U.S. short-term interest rates and the Portfolio's existing exposure to a given foreign currency. The Portfolio may also enter into foreign currency forward contracts in order to gain exposure to foreign currencies in a more efficient manner. The Portfolio may purchase or sell futures contracts and options on futures contracts, to hedge its currency exposure or to hedge its interest rate exposure or for non-hedging purposes, such as a substitute for direct investment or to increase or decrease market exposure based on actual or expected cash inflows to or outflows from the Portfolio.

— X X Y

The following is a description of the categories of investments that may be acquired by the Fixed Income Portfolios

equivalent rating assigned by another NRSRO, or, if unrated, have been determined by the Advisor to be of comparable quality.

4.

usually based on a money market index such as the Secured Overnight Financing Rate (SOFR) or the Treasury bill rate.

Investors should be aware that the net asset values of the Fixed Income Portfolios may change as general levels of interest rates fluctuate. When interest rates increase, the value of a portfolio of fixed-income securities can be expected to decline. Conversely, when interest rates decline, the value of a portfolio of fixed-income securities can be expected to increase.

Y—X

VA Short-Term Fixed Portfolio will be managed with a view to capturing expected credit premiums and expected term premiums. The term "expected credit premium" means the expected incremental return on investment for holding obligations considered to have greater credit risk than direct obligations of the U.S. Treasury, and "expected term premium" means the expected relative return on investment for holding securities having maturities of longer than one month compared to securities having a maturity of one month. The Advisor believes that expected credit premiums are available largely through investment in commercial paper, certificates of deposit and corporate obligations. The holding period for assets of the Portfolio will be chosen with a view to maximizing anticipated returns, net of trading costs.

VA Global Bond Portfolio will be managed with a view to capturing expected credit premiums and expected term premiums. Ordinarily, the Portfolio will invest primarily in obligations issued or guaranteed by the U.S. and foreign governments, their agencies and instrumentalities, corporate debt obligations, bank obligations, commercial paper, repurchase agreements, money market funds, securities of domestic or foreign issuers denominated in U.S. dollars but not trading in the United States, and obligations of supranational organizations. The Portfolio will own obligations issued or guaranteed by the U.S. Government and its agencies and instrumentalities also. At times when, in the Advisor's judgment, eligible foreign securities do not offer expected term premiums that compare favorably with those offered by eligible U.S. securities, the Portfolio will be invested primarily in the latter securities.

VA Global Bond Portfolio will not invest more than 25% of its total assets in securities issued by issuers in a single industry, or by any one foreign government or in obligations of supranational organizations. VA Short-Term Fixed Portfolio and the VA Global Bond Portfolio are expected to have a high portfolio turnover rate due to the relatively short maturities of the securities to be acquired. The rate of portfolio turnover will depend upon market and other conditions; it will not be a limiting factor when management believes that portfolio changes are appropriate. While the Fixed Income Portfolios generally acquire securities in principal transactions and, therefore, do not pay brokerage commissions, the spread between the bid and asked prices of a security may be considered to be a

VA Global Moderate Allocation Portfolio's and VA Equity Allocation Portfolio's assets among the Underlying Funds. Through their investments in the Underlying Funds, the VA Global Moderate Allocation Portfolio and VA Equity Allocation Portfolio are subject to the risks of the Underlying Funds' investments. The following includes a description of principal risks of the VA Global Moderate Allocation Portfolio's and VA Equity Allocation Portfolio's Underlying Funds.



reinvest in lower-yielding securities, securities with greater credit risks or securities with other, less favorable features.

China Investments Risk: The VA International Value Portfolio, VA International Small Portfolio and the Emerging Markets Core Equity Portfolio in which the VA Global Moderate Allocation Portfolio and VA Equity Allocation Portfolio invest are subject to this risk. There are special risks associated with investments in China, Hong Kong and Taiwan. The Chinese government has implemented significant economic reforms in order to liberalize trade policy, promote foreign investment in the economy, reduce government control of the economy and develop market mechanisms. But there can be no assurance that these reforms will continue or that they will be effective. Despite reforms and privatizations of companies in certain sectors, the Chinese government still exercises substantial influence over many aspects of the private sector and may own or control many companies. The Chinese government continues to maintain a major role in economic policy making and investing in China involves risks of losses due to expropriation, nationalization, confiscation of assets and property, and the imposition of restrictions on foreign investments and on repatriation of capital invested.In addition, investments in Taiwan could be adversely affected by its political and economic relationship with China. The Chinese economy is also vulnerable to the long-running disagreements with Hong Kong related to integration.

A fund investing in China A-shares through Stock Connect is subject to trading, clearance, settlement, and other procedures, which could pose risks to the fund. Trading through the Stock Connect program is subject to daily quotas that limit the maximum daily net purchases on any particular day, each of which may restrict or preclude the fund's ability to invest in China A-shares through the Stock Connect program. Trading through Stock Connect may require pre-validation of cash or securities prior to acceptance of orders. This requirement may limit the fund's ability to dispose of its A-shares purchased through Stock Connect in a timely manner.

A primary feature of the Stock Connect program is the application of the home market's laws and rules applicable to investors in China A-shares. Therefore, the fund's investments in Stock Connect China A-shares are generally subject to the securities regulations and listing rules of the People's Republic of China ("PRC"), among other restrictions. Stock Connect can only operate when both PRC and Hong Kong markets are open for trading and when banking services are available in both markets on the corresponding settlement days. As such, the Shanghai and Shenzhen markets may be open at a time when Stock Connect is not trading, with the result that prices of China A-shares may fluctuate at times when the Portfolio or Underlying Fund is unable to add to or exit its position, which could adversely affect the fund's performance.

Changes in the operation of the Stock Connect program may restrict or otherwise affect the fund's investments or returns. Furthermore, any changes in laws, regulations and policies of the China A-shares market or rules in relation to Stock Connect may affect China A-share prices. These risks are heightened generally by the developing state of the PRC's investment and banking systems and the uncertainty about the precise nature of the rights of equity owners and their ability to enforce such rights under Chinese law. An investment in China A-Shares is also generally subject to the risks identified under "Emerging Markets Risk," and foreign investment risks such as price controls, expropriation of assets, confiscatory taxation, and nationalization may be heightened when investing in China. Certain investments in Chinese companies may be made through a special structure known as a variable interest entity ("VIE"). In a VIE structure, foreign investors, such as the fund, will only own stock in a shell company rather than directly in the VIE, which must be owned by Chinese nationals (and/or Chinese companies) to obtain the licenses and/or assets required to operate in certain restricted or prohibited sectors in China. The value of the shell company is derived from its ability to consolidate the VIE into its financials pursuant to contractual arrangements that allow the shell company to exert a degree of control over, and obtain economic benefits arising from, the VIE without formal legal ownership. While VIEs are a longstanding industry practice and are well known by Chinese officials and regulators, historically the structure has not been formally recognized under Chinese law and Chinese regulations regarding the structure are evolving. It is uncertain whether Chinese officials or regulators will withdraw their acceptance of the structure generally, or with respect to certain industries. It is also uncertain whether the contractual arrangements, which may be subject to conflicts of interest between the legal owners of the VIE and foreign investors, would be enforced by Chinese courts or arbitration bodies. Prohibitions of these structures by the Chinese government, or the inability to enforce such contracts, from which the shell company derives its value, would likely cause the VIE-structured holding(s) to suffer significant, detrimental, and possibly permanent losses, and in turn, adversely affect the fund's returns and net asset value.

Credit Risk: Credit risk is the risk that the issuer of a security may be unable to make interest payments and/or repay principal when due. A downgrade to an issuer's credit rating or a perceived change in an issuer's financial strength

may affect a security's value, and thus, impact a fund's performance. Government agency obligations have different levels of credit support and, therefore, different degrees of credit risk. Securities issued by agencies and instrumentalities of the U.S. Government that are supported by the full faith and credit of the United States, such as the Federal Housing Administration and Ginnie Mae, present little credit risk. Other securities issued by agencies and instrumentalities sponsored by the U.S. Government, that are supported only by the issuer's right to borrow from the U.S. Treasury, subject to certain limitations, and securities issued by agencies, such as Freddie Mac and Fannie Mae, are subject to a greater degree of credit risk. U.S. government agency securities issued or guaranteed by the credit of the agency may still involve a risk of non-payment of principal and/or interest.

Cyber Security Risk: A fund and its service providers' use of internet, technology and information systems may expose the fund to potential risks linked to cyber security breaches of those technological or information systems. Cyber security breaches, amongst other things, could allow an unauthorized party to gain access to proprietary information, customer data, or fund assets, or cause a fund and/or its service providers to suffer data corruption or lose operational functionality.

Depositary Receipts Risk:Depositary receipts, such as EDRs, GDRs and ADRs, are subject to many of the risks of the underlying securities. For some depositary receipts, the custodian or similar financial institution that holds the issuer's shares in a trust account is located in the issuer's home country. In these cases if the issuer's home country does not have developed financial markets, a fund could be exposed to the credit risk of the custodian or financial institution and greater market risk. In addition, the depository institution may not have physical custody of the underlying securities at all times and may charge fees for various services. The fund may experience delays in receiving its dividend and interest payments or exercising rights as a shareholder. There may be an increased possibility of untimely responses to certain corporate actions of the issuer in an unsponsored depositary receipt program. Accordingly, there may be less information available regarding issuers of securities underlying unsponsored programs and there may not be a correlation between this information and the market value of the depositary receipts.

Derivatives Risk: Derivatives are instruments, such as swaps, futures contracts, and options thereon, foreign currency forward contracts, whose value is derived from that of other assets, rates or indices. Derivatives can be used for hedging (attempting to reduce risk by offsetting one investment position with another) or non-hedging purposes. Hedging with derivatives may increase expenses, and there is no guarantee that a hedging strategy will work. While hedging can reduce or eliminate losses, it can also reduce or eliminate gains or cause losses if the market moves in a manner different from that anticipated by the fund or if the cost of the derivative outweighs the benefit of the hedge. In regard to currency hedging, it is generally not possible to precisely match the foreign currency exposure of such foreign currency forward contracts to the value of the securities involved due to fluctuations in the market values of such securities and cash flows into and out of the fund between the date a foreign currency forward contract is entered into and the date it expires. The use of derivatives for non-hedging purposes may be considered to the risks of those derivatives. Derivatives expose a fund to counterparty risk (the risk that the derivative counterparty

including policies or regulations that may restrict a fund's investment opportunities, including restrictions on investment in issuers or industries deemed sensitive to an emerging market country's national interests; (iii) less transparent and established taxation policies; (iv) less developed legal systems allowing for enforcement of private property rights and/or redress for injuries to private property; (v) the lack of a capital market structure or marketoriented economy; (vi) higher degree of corruption and fraud; (vii) counterparties and financial institutions with less financial sophistication, creditworthiness and/or resources as those in developed foreign markets; and (viii) the possibility that the process of easing restrictions on foreign investment occurring in some emerging market countries may be slowed or reversed by unanticipated economic, political or social events in such countries, or the countries that exercise a significant influence over those countries. Similar to foreign issuers, emerging market issuers may not be subject to uniform accounting, auditing and financial reporting standards and there may be less publicly available financial and other information about such issuers, comparable to U.S. issuers. Stock markets in many emerging market countries are relatively small, expensive to trade in and generally have higher risks than those in developed markets. Securities in emerging markets also may be less liquid than those in developed markets and foreigners are often limited in their ability to invest in, and withdraw assets from, these markets. Additional restrictions may be imposed under other conditions. Frontier market countries generally have smaller economies or less developed capital markets and, as a result, the risks of investing in emerging market countries are magnified in frontier market countries.

Equity Market Risk: Even a long-term investment approach cannot guarantee a profit. Economic, market, political, and issuer-specific conditions and events will cause the value of equity securities, and a fund that owns them, to rise or fall. Stock markets are volatile, with periods of rising prices and periods of falling prices. In addition, economies and financial markets throughout the world have become increasingly interconnected, which increases the likelihood that events or conditions in one region or country will adversely affect markets or issuers in other regions or countries. A fund's securities may be negatively impacted by inflation (or expectations for inflation), interest rates, global demand for particular products/services or resources, natural disasters, pandemics, epidemics, terrorism, war, military confrontations, regulatory events and governmental or quasi-governmental actions, among others.

The coronavirus (COVID-19) pandemic has resulted, at times, in market closures, market volatility, liquidity constraints and increased trading costs. Efforts to contain the spread of COVID-19 have resulted in global travel restrictions and disruptions of healthcare systems, business operations and supply chains, layoffs, reduced consumer demand, defaults and credit rating downgrades, and other significant economic impacts. The effects of COVID-19 have impacted global economic activity and may heighten pre-existing political, social and economic risks, domestically or globally. The full impact and duration of the COVID-19 pandemic (or other future epidemics or pandemics) are unpredictable and may adversely affect a fund's performance.

Foreign Government Debt Risk: The risk that: (a) the governmental entity that controls the repayment of government debt may not be willing or able to repay the principal and/or to pay the interest when it becomes due, due to factors such as political considerations, the relative size of the governmental entity's debt position in relation to the economy, cash flow problems, insufficient foreign currency reserves, the failure to put in place economic reforms required by the International Monetary Fund or other multilateral agencies, and/or other national economic factors; (b) governments may default on their debt securities, which may require holders of such securities to participate in debt rescheduling; and (c) there is no legal or bankruptcy process by which defaulted government debt may be collected in whole or in part.

Foreign Securities and Currencies Risk: Foreign securities prices may decline or fluctuate because of: (a) economic or political actions of foreign governments, and/or (b) less regulated or liquid securities markets. Investors holding these securities may also be exposed to foreign currency risk (the possibility that foreign currency will fluctuate in

Fund of Funds Risk: The investment performance of a fund of funds is affected by the investment performance of the underlying funds in which it invests. The ability of a fund of funds to achieve its investment objective depends on the ability of the underlying funds to meet their investment objectives and on the Advisor's decisions regarding the allocation of a fund of funds' assets among the underlying funds. A fund of funds may allocate assets to an underlying fund or asset class that underperforms other funds or asset classes. There can be no assurance that the investment objective of a fund of funds or any underlying fund will be achieved. When a fund of funds invests in underlying funds, investors are exposed to a proportionate share of the expenses of those underlying funds in addition to the expenses of the fund of funds. Through its investments in underlying funds, a fund of funds is subject to the risks of the underlying funds' investments.

Income Risk: Income risk is the risk that falling interest rates will cause a fund's income to decline because, among

borrowers are less likely to exercise prepayment options, which may reduce the value of these securities and potentially cause a fund to lose money. This is known as extension risk.

Operational Risk: Operational risks include human error, changes in personnel, system changes, faults in communication, and failures in systems, technology, or processes. Various operational events or circumstances are outside a fund's or its advisor's control, including instances at third parties. A fund and its advisor seek to reduce these operational risks through controls and procedures. However, these measures may not address every possible risk and may be inadequate to address these risks.

Profitability Investment Risk: High relative profitability stocks may perform differently from the market as a whole and an investment strategy purchasing these securities may cause a fund to at times underperform equity funds that use other investment strategies.

Risks of Concentrating in the Real Estate Industry: A fund that concentrates (i.e., invests more than 25% of its net assets) its investments in securities of companies in the real estate industry will be exposed to the general risks of direct real estate ownership. The value of securities in the real estate industry can be affected by changes in real estate values and rental income, property taxes, and tax and regulatory requirements. Also, the value of securities in the real estate industry may decline with changes in interest rates. Investing in real estate investment trusts ("REITs") and REIT-like entities involves certain unique risks in addition to those risks associated with investing in the real estate industry in general. REITs and REIT-like entities are dependent upon management skill, may not be diversified, and are subject to heavy cash flow dependency and self-liquidation. REITs and REIT-like entities also are subject to the possibility of failing to qualify for tax free pass-through of income. Also, because REITs and REIT-like entities typically are invested in a limited number of projects or in a particular market segment, these entities are more susceptible to adverse developments affecting a single project or market segment than more broadly diversified investments. The performance of a fund concentrated in the real estate industry may be materially different from the broad equity market.

Risks of Investing for Inflation Protection: Because the interest and/or principal payments on an inflation-protected security are adjusted periodically for changes in inflation, the income distributed by a fund investing in such securities may be irregular. Although the U.S. Treasury guarantees to pay at maturity at least the original face value of any inflation-protected securities the Treasury issues, other issuers may not offer the same guarantee. Inflation-protected securities are not protected against deflation. As a result, in a period of deflation, the principal and income of inflation-protected securities held by a fund will decline and the fund may suffer a loss during such periods. While inflation-protected securities are expected to be protected from long-term inflationary trends, short-term increases in inflation may lead to a decline in the value of a fund holding such securities. For example, if interest rates rise due to reasons other than inflation, a fund's investment in these securities may not be protected to the extent that the increase is not reflected in the securities' inflation measures. In addition, positive adjustments to principal generally will result in taxable income to a fund at the time of such adjustments (which generally would be distributed by the fund as part of its taxable dividends), even though the principal amount is not paid until maturity. The current market value of inflation-protected securities is not guaranteed and will fluctuate.

Securities Lending Risk: Securities lending involves the risk that the borrower may fail to return the securities in a timely manner or at all. As a result, a fund may lose money and there may be a delay in recovering the loaned securities. A fund could also lose money if it does not recover the securities and/or the value of the collateral falls, including the value of investments made with cash collateral. Securities lending also may have certain adverse tax consequences.

Small and Mid-Cap Company Risk: Securities of small and mid-cap companies are often less liquid than those of large companies and this could make it difficult to sell a small or mid-cap company security at a desired time or price. As a result, small and mid-cap company stocks may fluctuate relatively more in price. In general, small and mid-capitalization companies are also more vulnerable than larger companies to adverse business or economic developments and they may have more limited resources.

Small Company Risk: Securities of small companies are often less liquid than those of large companies and this could make it difficult to sell a small company security at a desired time or price. As a result, small company stocks may fluctuate relatively more in price. In general, smaller capitalization companies are also more vulnerable than larger companies to adverse business or economic developments and they may have more limited resources.

Value Investment Risk: Value stocks may perform differently from the market as a whole and an investment strategy purchasing these securities may cause a fund to at times underperform equity funds that use other investment strategies. Value stocks can react differently to political, economic, and industry developments than the market as a whole and other types of stocks. Value stocks also may underperform the market for long periods of time.

Other Information

Υ

Х

Each Portfolio is operated by a person that has claimed an exclusion from the definition of the term "commodity pool operator" under the Commodity Exchange Act ("CEA") with respect to the Portfolios described in this Prospectus, and, therefore, such person is not subject to registration or regulation as a pool operator under the CEA with respect to such Portfolios.

The portfolio turnover rate provided for the VA Global Moderate Allocation Portfolio and the VA Equity Allocation Portfolio under the heading "Portfolio Turnover" for each Portfolio is unaudited. The portfolio turnover rate presented for the VA Global Moderate Allocation Portfolio and the VA Equity Allocation Portfolio was derived from the portfolio turnover rates of the Underlying Funds in which each Portfolio invests.

Securities Loans

Each Portfolio (including a Portfolio that operates as a Fund of Funds, to the extent it holds securities directly) and Underlying Fund is authorized to lend securities to gualified brokers, dealers, banks, and other financial institutions for the purpose of earning additional income. While each Portfolio or Underlying Fund may earn additional income from lending securities, such activity is incidental to the investment objective of the Portfolio or Underlying Fund. For information concerning the revenue from securities lending, see " SECURITIES LENDING REVENUEThe value of securities loaned may not exceed 331/3% of the value of a Portfolio's or Underlying Fund's total assets, which includes the value of collateral received. To the extent a Portfolio or Underlying Fund loans a portion of its securities, the Portfolio or Underlying Fund will receive collateral consisting generally of cash or U.S. government securities. Collateral received will be maintained by marking to market daily and (i) in an amount equal to at least 100% of the current market value of the loaned securities, with respect to securities of the U.S. Government or its agencies, (ii) in an amount generally equal to 102% of the current market value of the loaned securities, with respect to U.S. securities, and (iii) in an amount generally equal to 105% of the current market value of the loaned securities, with respect to foreign securities. Subject to its stated investment policies, each Portfolio and Underlying Fund will generally invest the cash collateral received for the loaned securities in The DFA Short Term Investment Fund (the "Money Market Series"), an affiliated registered money market fund advised by the Advisor for which the Advisor receives a management fee of 0.05% of the average daily net assets of the Money Market Series. Each Portfolio and Underlying Fund also may invest the cash collateral received for the loaned securities in securities of the U.S. Government or its agencies, repurchase agreements collateralized by securities of the U.S. Government or its agencies, and affiliated and unaffiliated registered and unregistered money market funds. For purposes of this paragraph, agencies include both agency debentures and agency mortgage-backed securities.

Securities Lending Revenue

During the fiscal year ended October 31, 2023, the following Portfolios received the following net revenues from a securities lending program (see **"Securities Loans"**), which constituted a percentage of the average daily net assets of each Portfolio as follows:

		9
B	N 8	618 A\$s
VA U.S. Large Value Portfolio	\$4,598	0.00%
VA U.S. Targeted Value Portfolio	\$111,084	0.02%
VA International Value Portfolio	\$280,221	0.07%
VA International Small Portfolio	\$299,375	0.11%
VA Short-Term Fixed Portfolio	\$15,942	0.00%
VA Global Bond Portfolio	\$5,006	0.00%

* The amounts included in the table above may differ from the amounts disclosed in the Portfolios' annual reports due to timing differences, reconciliations, and certain other adjustments.

Management of the Portfolios

The Advisor serves as investment advisor to each of the Portfolios and Underlying Funds. Pursuant to an Investment Management Agreement with the Fund on behalf of each Portfolio and each Underlying Fund, the Advisor is responsible for the management of each of the Portfolio's and Underlying Funds' assets. Each of the Portfolios and Underlying Funds is managed using a team approach. The investment team includes the Investment Committee of the Advisor, portfolio managers and trading personnel.

The Investment Committee is composed primarily of certain officers and directors of the Advisor who are appointed annually. As of the date of this Prospectus, the Investment Committee has fourteen members. Investment strategies for the Portfolios and Underlying Funds are set by the Investment Committee, which meets on a regular basis and also as needed to consider investment issues. The Investment Committee also sets and reviews all investment related policies and procedures and approves any changes in regards to approved countries, security types, and brokers.

In accordance with the team approach used to manage the Portfolios and Underlying Funds, the portfolio managers and portfolio traders implement the policies and procedures established by the Investment Committee. The portfolio managers and portfolio traders also make daily investment decisions regarding the Portfolios based on the Mr. Kolerich is Head of Fixed Income, Americas, a member of the Investment Committee, Vice President, and Senior Portfolio Manager of the Advisor. Mr. Kolerich has an MBA from the University of Chicago Booth School of Business and a BS from Northern Illinois University. Mr. Kolerich joined the Advisor as a portfolio manager in 2001 and has

The Portfolios' SAI provides information about each portfolio manager's compensation, other accounts managed by the portfolio manager, and the portfolio manager's ownership of Portfolio shares.

The Advisor and, with respect to the International Equity Portfolios and Fixed Income Portfolios, Dimensional Fund Advisors Ltd. ("DFAL") and DFA Australia Limited ("DFA Australia") provide each Portfolio and Underlying Fund with a trading department and selects brokers and dealers to effect securities transactions. Securities transactions are placed with a view to obtaining best price and execution. The Advisor may pay compensation, out of the Advisor's profits and not as an additional charge to a Portfolio, to financial intermediaries to support the sale of Portfolio shares. A discussion regarding the basis for the Board of Directors of the Fund (the "Board") approving the

Sub-Advisors

The Advisor has entered into Sub-Advisory Agreements with DFAL and DFA Australia, respectively, with respect to the International Equity Portfolios and Fixed Income Portfolios. Pursuant to the terms of each Sub-Advisory Agreement, DFAL and DFA Australia each have the authority and responsibility to select brokers or dealers to execute securities transactions for each International Equity Portfolio. Each Sub-Advisor's duties include the maintenance of a trading desk and the determination of the best and most efficient means of executing securities transactions. On at least a semi-annual basis, the Advisor will review the holdings of each International Equity Portfolio and Fixed Income Portfolio and review the trading process and the execution of securities transactions. The Advisor is responsible for determining those securities that are eligible for purchase and sale by an International Equity Portfolio and Fixed Income Portfolio and may delegate this task, subject to its own review, to DFAL and DFA Australia. DFAL and DFA Australia maintain and furnish to the Advisor information and reports on securities of companies in certain markets, including recommendations of securities to be added to the securities that are eligible for purchase by each International Equity Portfolio and Fixed Income Portfolio, as well as making recommendations and elections on corporate actions. DFA Australia has been a U.S. federally registered investment advisor since 1994 and is located at Level 43 Gateway, 1 Macquarie Place, Sydney, New South Wales 2000, Australia. DFAL has been a U.S. federally registered investment advisor since 1991 and is located at 20 Triton Street, Regent's Place, London NW13BF, United Kingdom.

Manager of Managers Structure

The Advisor and the Fund have received an exemptive order from the Securities and Exchange Commission ("SEC") for a manager of managers structure that allows the Advisor to appoint, remove or change Dimensional Wholly-Owned Sub-advisors (defined below), and enter into, amend and terminate sub-advisory agreements with Dimensional Wholly-Owned Sub-advisors, without prior shareholder approval, but subject to Board approval. A "Dimensional Wholly-Owned Sub-advisor" includes sub-advisors that are wholly-owned by the Advisor (i.e., (1) an indirect or direct "wholly-owned subsidiary" (as such term is defined in the Investment Company Act of 1940 (the "1940 Act")) of the Advisor, or (2) a sister company of the Advisor that is an indirect or direct "wholly-owned subsidiary" (as such term is defined in the 1940 Act) of the same company that, indirectly or directly, wholly owns the Advisor) ("Dimensional Wholly-Owned Sub-advisors"). The Board only will approve a change with respect to sub-advisors if the Board concludes that such arrangements would be in the best interests of the shareholders of the VA International Value Portfolio, VA International Small Portfolio, VA Short-Term Fixed Portfolio, VA Global Bond Portfolio, VIT Inflation-Protected Securities Portfolio, VA Global Moderate Allocation Portfolio, and VA Equity Allocation Portfolio (the "MOM-Eligible Portfolios"). As described above, DFA Australia and/or DFAL, each a Dimensional Wholly-Owned Sub-advisor, currently serve as sub-advisors to each MOM-Eligible Portfolio or certain of its Underlying Funds. If a new Dimensional Wholly-Owned Sub-advisor is hired for a MOM-Eligible Portfolio, shareholders will receive information about the new sub-advisor within 90 days of the change. The exemptive order allows greater flexibility for the Advisor to utilize, if desirable, personnel throughout the worldwide organization enabling a MOM-Eligible Portfolio to operate more efficiently. The Advisor will not hire unaffiliated sub-advisors without prior shareholder approval and did not request the ability to do so in its application to the SEC for an exemptive order to allow the manager of managers structure.

The use of the manager of managers structure with respect to a MOM-Eligible Portfolio is subject to certain conditions set forth in the SEC exemptive order. Under the manager of managers structure, the Advisor has the ultimate responsibility, subject to oversight by the Board, to oversee the Dimensional Wholly-Owned Sub-advisors and recommend their hiring, termination and replacement. The Advisor will provide general management services to a MOM-Eligible Portfolio, including overall supervisory responsibility for the general management and investment of the Portfolio's assets. Subject to review and approval of the Board, the Advisor will (a) set a MOM-Eligible Portfolio's overall investment strategies, (b) evaluate, select, and recommend Dimensional Wholly-Owned Sub-advisors to manage all or a portion of a MOM-Eligible Portfolio's assets, and (c) implement procedures reasonably designed to ensure that Dimensional Wholly-Owned Sub-advisors comply with a MOM-Eligible Portfolio's investment objective, policies and restrictions. Subject to review by the Board, the Advisor will (a) when appropriate, allocate and reallocate a MOM-Eligible Portfolio's assets among multiple Dimensional Wholly-Owned Sub-advisors; and (b) monitor and evaluate the performance of Dimensional Wholly-Owned Sub-advisors.

н н

On behalf of each Portfolio, the Fund may enter into shareholder servicing agreements with insurance companies and other entities to provide shareholder servicing, recordkeeping, account maintenance and other services to shareholders of the Portfolio. For the array of services provided to shareholders of each Portfolio, the Fund may pay such insurance companies and entities a fee for such services. These expenses will be included in "Other Expenses" in the "Annual Fund Operating Expenses" table.

W

Х

Pursuant to an Amended and Restated Fee Waiver and/or Expense Assumption Agreement for the VIT Inflation-Protected Securities Portfolio, VA Global Moderate Allocation Portfolio and VA Equity Allocation Portfolio (the "Fee Waiver Agreement"), the Advisor has agreed to waive certain fees and in certain instances assume certain expenses of the Portfolios, as described below. The Fee Waiver Agreement will remain in effect through February 28, 2025, and may only be terminated by the Fund's Board of Directors prior to that date. The Fee Waiver Agreement shall continue in effect from year to year thereafter unless terminated by the Fund or the Advisor. With respect to the Fee Waiver Agreement, prior year waived fees and/or assumed expenses can be recaptured only if the expense ratio following such recapture would be less than the expense cap that was in place when such prior year fees were waived and/or expenses assumed, and less than the current expense cap in place for a Portfolio. With respect to the VA Equity Allocation Portfolio, the Advisor shall also not be reimbursed for any management fees previously waived to offset the Portfolio's proportionate share of the management fees paid by the Portfolio through its investment in other funds managed by the Advisor.

The Advisor has contractually agreed to waive all or a portion of its management fee and to assume the ordinary operating expenses of a class of the Portfolio (excluding the expenses that the Portfolio incurs indirectly through its investment in other investment companies) ("Portfolio Expenses") to the extent necessary to limit the Portfolio Expenses of a class of the Inflation-Protected Portfolio to 0.15% of the average net assets of a class of the Portfolio on an annualized basis (the "Expense Limitation Amount"). At any time that the Portfolio Expenses of a class of the Inflation-Protected Portfolio are less than the Expense Limitation Amount, the Advisor retains the right to recover any fees previously waived and/or expenses previously assumed to the extent that such recovery will not cause the annualized Portfolio Expenses for such class of shares of the Portfolio to exceed the Expense Limitation Amount. The Inflation-Protected Portfolio is not obligated to reimburse the Advisor for fees waived or expenses previously assumed by the Advisor more than thirty-six months before the date of such reimbursement.

The Advisor has agreed to waive all or a portion of its management fee and to assume the expenses of the Institutional Class shares of the Portfolio (including the expenses that the Portfolio bears as a shareholder of other

asived 5reviously theo-44(the)-1en5xtent the at-44(thch)-123recovery the

include illiquid securities, the investor will bear the risk of not being able to sell the securities at all. Investors may also incur brokerage charges and other transaction costs selling securities that were received in payment of redemptions. The International Equity Portfolios and the VA Global Bond Portfolio reserve the right to redeem their shares in the currencies in which their investments are denominated. Investors may incur charges in converting such securities to dollars and the value of the securities may be affected by currency exchange fluctuations.

Each Portfolio typically expects to send (via check or wire) redemption payments within 1 business day after receipt of a redemption request. Under certain circumstances and when deemed in the best interest of a Portfolio, redemption proceeds may take up to seven calendar days to be sent after receipt of the redemption request. Redemption proceeds will typically be paid by Federal Reserve wire payment. Each Portfolio typically expects to satisfy redemption requests from available cash and cash equivalents or the sale of portfolio assets. In certain circumstances, such as stressed market conditions, a Portfolio may use other methods to meet redemptions, including the use of a line of credit or participating in an interfund lending program in reliance on exemptive relief from the SEC. In addition, as described above, a Portfolio reserves the right to meet redemption requests through an in-kind redemption, typically in response to a particularly large redemption, at the request of a client or in Policy. The Fund reserves the right to take the actions necessary to stop excessive or disruptive trading activities, including refusing or canceling purchase or exchange orders for any reason, without prior notice, particularly purchase or exchange orders that the Fund believes are made on behalf of market timers. The Fund, Dimensional and their agents reserve the right to restrict, refuse or cancel any purchase or exchange request made by an investor indefinitely if the Fund or Dimensional believes that any combination of trading activity in the accounts is potentially disruptive to a Portfolio. In making such judgments, the Fund and Dimensional seek to act in a manner that is consistent with the interests of shareholders. For purposes of applying these procedures, Dimensional may consider an investor's trading history in a Portfolio, and accounts under common ownership, influence or control.

In addition to the Fund's general ability to restrict potentially disruptive trading activity as described above, the Fund also has adopted purchase blocking procedures. Under the Fund's purchase blocking procedures, where an investor has engaged in any two purchases and two redemptions (including redemptions that are part of an exchange transaction) in a Portfolio in any rolling 30 calendar day monitoring period (i.e., two "round trips"), the Fund and Dimensional intend to block the investor from making any additional purchases in the Portfolio for 90 calendar days (a "purchase block"). If implemented, a purchase block will begin at some point after the transaction that caused the investor to have engaged in the prohibited two round-trips is detected by the Fund, Dimensional, or their agents. The Fund and Dimensional are permitted to implement a longer purchase block, or permanently bar future purchases by an investor, if they determine that it is appropriate.

Under the Fund's purchase blocking procedures, the following purchases and redemptions will not trigger a purchase block: (i) purchases and redemptions of shares having a value in each transaction of less than \$25,000;(ii) purchases and redemptions by U.S. registered investment companies that operate as funds of funds and non-U.S. investment companies that operate as fund of funds that the Fund or Dimensional, in their sole discretion, have determined are not designed and/or are not serving as vehicles for excessive short-term or other disruptive trading (in each case, the fund of funds shall agree to be subject to monitoring by Dimensional); (iii) purchases and redemptions by a feeder portfolio of a master fund's shares; (iv) systematic or automated transactions where the shareholder, financial advisor or investment fiduciary does not exercise direct control over the investment decision; (v) retirement plan contributions, loans, loan repayments and distributions (including hardship withdrawals) identified as such in the retirement plan recordkeeper's system; (vi) purchases of shares with Portfolio dividends or capital gain distributions; (viii) transfers and reregistrations of shares within the same Portfolio; and (ix) transactions by 529 Plans. Notwithstanding the Fund's purchase blocking procedures, all transactions in Portfolio shares are subject to the right of the Fund and Dimensional to restrict potentially disruptive trading activity (including purchases and redemptions described above that will not be subject to the purchase blocking procedures).

The Fund, Dimensional or their designees have the ability, pursuant to Rule 22c-2 under the 1940 Act, to request information from financial intermediaries, such as 401(k) plan administrators, trust companies and broker-dealers (together, "Intermediaries"), concerning trades placed in omnibus and other multi-investor accounts (together, "Omnibus Accounts"), in order to attempt to monitor trades that are placed by the underlying shareholders of these Omnibus Accounts. The Fund, Dimensional and their designees will use the information obtained from the Intermediaries to monitor trading in the Fund and to attempt to identify shareholders in Omnibus Accounts engaged in trading that is inconsistent with the Trading Policy or otherwise not in the best interests of the Fund. The Fund, Dimensional or their designees, when they detect trading patterns in shares of the portfolios of the Fund that may constitute short-term or excessive trading, will provide written instructions to the Intermediary to restrict or prohibit further purchases or exchanges of shares of the Portfolios (and other portfolios of the Fund) by a shareholder that has been identified as having engaged in excessive or short-term transactions in the Portfolios' shares (directly or indirectly through the Intermediary's account) that violate the Trading Policy.

The ability of the Fund and Dimensional to impose these limitations, including the purchase blocking procedures, on investors investing through Intermediaries is dependent on the receipt of information necessary to identify transactions by the underlying investors and the Intermediary's cooperation in implementing the Trading Policy. Investors seeking to engage in excessive short-term trading practices may deploy a variety of strategies to avoid detection, and despite the efforts of the Fund and Dimensional to prevent excessive short-term trading, there is no assurance that the Fund, Dimensional or their agents will be able to identify those shareholders or curtail their trading practices. The ability of the Fund, Dimensional and their agents to detect and limit excessive short-term trading also may be restricted by operational systems and technological limitations.

Transactions in certain rebalancing programs and asset allocation programs, or fund-of-funds products, may be exempt from the Trading Policy subject to approval by the CCO. In addition, the purchase blocking procedures will not apply to a redemption transaction in which a Portfolio distributes portfolio securities to a shareholder in-kind, where the redemption will not disrupt the efficient portfolio management of the Portfolio and the redemption is consistent with the interests of the remaining shareholders of the Portfolio.

The purchase blocking procedures of the Trading Policy do not apply to shareholders whose shares are held on the books of certain Intermediaries that have not expressly adopted procedures to implement this Policy. The Fund and Dimensional may work with Intermediaries to implement purchase blocking procedures or other procedures that the Fund and Dimensional determine are reasonably designed to achieve the objective of this Trading Policy. At the time the Intermediaries adopt these procedures, shareholders whose accounts are on the books of such Intermediaries will be subject to the Trading Policy's purchase blocking procedures or another frequent trading policy that achieves the objective of the purchase blocking procedures. Investors that invest in a Portfolio through an Intermediary should contact the Intermediary for information concerning the policies and procedures that apply to the investor.

As of the date of this Prospectus, the ability of the Fund and Dimensional to apply the purchase blocking procedures on purchases by all investors and the ability of the Fund and Dimensional to monitor trades through Omnibus Accounts maintained by Intermediaries may be restricted due to systems limitations of both the Fund's service providers and the Intermediaries. The Fund expects that the application of the Trading Policy as described above, including the purchase blocking procedures (subject to the limitations described above), will be able to be implemented by Intermediaries in compliance with Rule 22c-2 under the 1940 Act.

In addition to monitoring trade activity, the Board has approved fair value pricing procedures that govern the pricing of the securities of the Portfolios. These procedures are designed to help ensure that the prices at which Portfolio shares are purchased and redeemed are fair, and do not result in dilution of shareholder interests or other harm to shareholders. See the discussion under **"VALUATION OF SHARES—Net Asset Value"** for additional details regarding fair value pricing of the Portfolios' securities.

Although the procedures are designed to discourage excessive short-term trading, none of the procedures individually nor all of the procedures taken together can completely eliminate the possibility that excessive short-term trading activity in a Portfolio may occur. The Portfolios do not knowingly accommodate excessive or disruptive trading activities, including market timing.

Valuation of Shares

The following discussion applies to each Portfolio, and to the extent a Portfolio operates as a Fund of Funds, its Underlying Funds. The value of the shares of each Portfolio will fluctuate in relation to its own investment experience (or, to the extent a Portfolio operates as a Fund of Funds, its Underlying Funds). The net asset value per share of each Portfolio is calculated after the close of the New York Stock Exchange ("NYSE") (normally, 4:00 p.m. ET) by

Generally, securities issued by open-end investment companies (excluding exchange-traded investment companies) are valued using their respective net asset values or public offering prices, as appropriate, for purchase orders placed at the close of the NYSE.

Debt securities will be valued on the basis of prices provided by one or more pricing services or other reasonably reliable sources, including broker/dealers that typically handle the purchase and sale of such securities using data, reflecting the earlier closing of the principal markets for those securities. Securities which are traded over-thecounter and on a stock exchange generally will be valued according to the broadest and most representative market, and it is expected that for bonds and other fixed income securities, this ordinarily will be the over-thecounter market. Net asset value includes interest on fixed income securities which is accrued daily.

The value of the securities and other assets of the Portfolios for which no market quotations are readily available (including restricted securities), or for which market quotations have become unreliable, are determined in good faith at fair value in accordance with Rule 2a-5 under the 1940 Act pursuant to procedures approved by the Board. Fair value pricing may also be used if events that have a significant effect on the value of an investment (as determined in the discretion of the Advisor) occur before the net asset value is calculated. When fair value pricing is used, the prices of securities used by the Portfolios may differ from the quoted or published prices for the same securities on their primary markets or exchanges.

Valuing securities at fair value involves greater reliance on judgment than valuing securities that have readily available market quotations. There can be no assurance that a Portfolio could obtain the fair value assigned to a security if it were to sell the security at approximately the time at which the Portfolio determines its net asset value

absence of prices that are readily available as defined in Rule 2a-5, the futures contract will be valued in good faith at fair value in accordance with procedures approved by the Board.

Disclosure of Portfolio Holdings

Each Portfolio generally will disclose up to 25 of its largest portfolio holdings (other than cash and cash equivalents) and the percentages that each of these largest portfolio holdings represent of the total assets of the Portfolio, as of

Financial Highlights (For a share outstanding throughout each period)

	Y	Y	Y	Y	Y
	3, 2023	3, 2022	3, 202	3, 2020	3, 209
Net Asset Value, Beginning of Year	\$22.70	\$25.08	\$14.54	\$17.42	\$18.75

#

Financial Highlights (For a share outstanding throughout each period)

		XA 14469				
	발 E d t31, 2023	bé Eda t⊠1, 2022	`bé Edel tt31, 2021	bé Eda t⊠1, 2020	₩ E d t31, 2019	
Net Asset Value, Beginning of Year	\$11.62	\$14.07	\$9.57	\$12.15	\$12.13	
le6n¢e	#					
Net Investment Income (Loss)	0.56	0.55	0.43	0.26	0.43	
Net Gains (Losses) on Securities (R and Unrealized)	ealized 1.38	(2.45)	4.33	(2.41)	(0.03)	
Total from Investment Operations	1.94	(1.90)	4.76	(2.15)	0.40	
Leib						
Net Investment Income	(0.51)	(0.55)	(0.26)	(0.43)	(0.34)	
Net Realized Gains	(0.14)	_	_	_	(0.04)	
Total Distributions	(0.65)	(0.55)	(0.26)			

Financial Highlights (For a share outstanding throughout each period)

\$ 11.22					Y
	3, 2023	3, 2022	3, 202	3, 2020	3, 209
Net Asset Value, Beginning of Year	\$10.10	\$15.29	\$11.22	\$12.09	\$12.23

#

Financial Highlights (For a share outstanding throughout each period)

Financial Highlights (For a share outstanding throughout each period)

	VA Global Bond Portfolio				
	Year Ended Oct 31, 2023	Year Ended Oct 31, 2022	Year Ended Oct 31, 2021	Year Ended Oct 31, 2020	Year Ended Oct 31, 2019
Net Asset Value, Beginning of Year	\$9.72	\$10.52	\$10.62	\$10.73	\$10.71
Income from Investment Operations #					
Net Investment Income (Loss)	0.29	0.13	0.04	0.04	0.07
Net Gains (Losses) on Securities (Realized and Unrealized)	0.16	(0.85)	(0.14)	0.12	0.44
Total from Investment Operations	0.45	(0.72)	(0.10)	0.16	0.51
Less Distributions:					
Net Investment Income	(0.16)	(0.08)	(—)	(0.27)	(0.49)
Total Distributions	(0.16)	(0.08)	_	(0.27)	(0.49)
Net Asset Value, End of Year	\$10.01	\$9.72	\$10.52	\$10.62	\$10.73
Total Return	4.68%	(6.90%)	(0.92%)	1.54%	5.00%
Net Assets, End of Year (thousands)	\$325,336	\$338,083	\$391,750	\$416,369	\$405,709
Ratio of Expenses to Average Net Assets	0.22%	0.23%	0.24%	0.23%	0.24%
Ratio of Expenses to Average Net Assets (Excluding Fees Paid Indirectly)	0.22%	0.23%	0.24%	0.24%	0.24%
Ratio of Net Investment Income to Average Net Assets	2.96%	1.25%	0.39%	0.40%	0.70%
Portfolio Turnover Rate	62%	118%	133%	49%	45%

Computed using average shares outstanding.

Financial Highlights (For a share outstanding throughout each period)

	VIT Inflation-Protected Securities Portfolio				
	Year Ended Oct 31, 2023	Year Ended Oct 31, 2022	Year Ended Oct 31, 2021	Year Ended Oct 31, 2020	Year Ended Oct 31, 2019
Net Asset Value, Beginning of Year	\$9.81	\$11.81	\$11.23	\$10.40	\$9.73
Income from Investment Operations#					
Net Investment Income (Loss)	0.36	0.80	0.48	0.15	0.19
Net Gains (Losses) on Securities (Realized and Unrealized)	(0.39)	(2.16)	0.28	0.85	0.69
Total from Investment Operations	(0.03)	(1.36)	0.76	1.00	0.88
Less Distributions:					
Net Investment Income	(0.84)	(0.54)	(0.12)	(0.17)	(0.21)
Net Realized Gains	—	(0.10)			

Financial Highlights (For a share outstanding throughout each period)

	VA Global Moderate Allocation Portfolio					
-	Year Ended Oct 31, 2023	Year Ended Oct 31, 2022	Year Ended Oct 31, 2021	Year Ended Oct 31, 2020	Year Ended Oct 31, 2019	
Net Asset Value, Beginning of Year	\$13.73	\$16.30	\$13.19	\$13.15	\$12.49	
Income from Investment Operations#						
Net Investment Income (Loss)	0.22	0.24	0.16	0.25	0.30	
Net Gains (Losses) on Securities (Realized and Unrealized)	0.70	(2.06)	3.27	0.19	0.67	
Total from Investment Operations	0.92	(1.82)	3.43	0.44	0.97	
Less Distributions:						
Net Investment Income	(0.21)	(0.23)	(0.15)	(0.30)	(0.27)	
Net Realized Gains	(0.21)	(0.52)	(0.17)	(0.10)	(0.04)	
Total Distributions	(0.42)	(0.75)	(0.32)	(0.40)	(0.31)	
Net Asset Value, End of Year	\$14.23	\$13.73	\$16.30	\$13.19	\$13.15	
Total Return	6.76%	(11.67%)	26.33%	3.35%	8.07%	
Net Assets, End of Year (thousands)	\$178,939	\$162,053	\$182,112	\$146,978	\$138,838	
Ratio of Expenses to Average Net Assets [*]	0.28%	0.28%	0.29%	0.30%	0.33%	
Ratio of Expenses to Average Net Assets (Excluding Fees Waived, Expenses Reimbursed by Advisor)‡^	0.44%	0.45%	0.46%	0.50%	0.53%	
Ratio of Net Investment Income to Average Net Assets	1.56%	1.61%	1.03%	1.94%	2.40%	
Portfolio Turnover Rate	N/A	N/A	N/A	N/A	N/A	
¢ x q x	0.20%	0.20%	0.21%	0.23%	0.24%	

^

,

Financial Highlights (For a share outstanding throughout each period)

	VA Equity Allocation Portfolio				
	Year Ended Oct 31, 2023	Year Ended Oct 31, 2022	Year Ended Oct 31, 2021	Year Ended Oct 31, 2020	Year Ended Oct 31, 2019
Net Asset Value, Beginning of Year	\$12.52	\$15.68	\$10.98	\$11.28	\$10.55
Income from Investment Operations#					
Net Investment Income (Loss)	0.24	0.27	0.22	0.19	0.19
Net Gains (Losses) on Securities (Realized and Unrealized)	0.67	(2.35)	4.71	(0.20)	0.79
Total from Investment Operations	0.91	(2.08)	4.93	(0.01)	0.98
Less Distributions:					
Net Investment Income	(0.24)	(0.32)	(0.20)	(0.21)	(0.19)
Net Realized Gains	(0.35)	(0.76)	(0.03)	(0.08)	(0.06)
Total Distributions	(0.59)	(1.08)	(0.23)	(0.29)	(0.25)
Net Asset Value, End of Year	\$12.84	\$12.52	\$15.68	\$10.98	\$11.28

[H Y B K]

[H Y B K]

Other Available Information

Y

Statement of Additional Information

Annual and Semi-Annual Reports to Shareholders

k

How to get these and other materials:

• Y _____, q

,

,

DFA Investment Dimensions Group Inc.-Registration No. 811-3258

Dimensional Fund Advisors LP 6300 B , B , X 78746 (5 2) 306 7400

